Acta Theriologica 45, Suppl. 1: 173–190, 2000. PL ISSN 0001-7051

# Habitat preferences of four sympatric species of shrews

# Leszek RYCHLIK

Rychlik L. 2000. Habitat preferences of four sympatric species of shrews. [In: Evolution in the *Sorex araneus* group: Cytogenetic and molecular aspects. J. B. Searle and J. M. Wójcik, eds]. Acta Theriologica 45, Suppl. 1: 173-190.

Habitat preferences were studied in a shrew community of two semiaquatic species, Neomys anomalus Cabrera, 1907 and N. fodiens (Pennant, 1771), and two terrestrial species. Sorex araneus Linnaeus, 1758 and S. minutus Linnaeus, 1766, in a study area (5600 m<sup>2</sup>) alongside a small stream in Białowieża Forest (E Poland). Preferences were estimated by relating frequency of captures with macro- and microhabitat characteristics of trapping points. Distance to the stream and ground wetness appeared to be more important than macrohabitat and plant cover in separation of habitat niches. N. fodiens was trapped at places significantly wetter and closer to the stream than the three other species, N. anomalus was captured at places wetter and closer to the stream than S. araneus and S. minutus was trapped closer to the stream than S. araneus. Habitat preferences of these species reflected vertical segregation in their foraging. The interspecific overlaps in habitat preferences were lowest between N. fodiens and the two Sorex species and highest between N. anomalus and S. araneus and between the two Sorex species. An inverse relationship between the breadths of the trophic and habitat niches of the shrews appeared: the greatest trophic specialist S. minutus had the broadest habitat niche, whereas the greatest trophic generalist N. fodiens had the narrowest habitat niche. High interspecific overlaps in habitat preferences and little overlaps in spatial distribution suggest that the separation of ecological niches of these four species in the study site reflects other mechanisms in addition to habitat preferences.

Polish Academy of Sciences, Mammal Research Institute, Waszkiewicza 1, 17-230 Białowieża, Poland, e-mail: lrychlik@bison.zbs.białowieża.pl

Key words: Neomys, Sorex, habitat preferences, niche separation, interspecific competition

## Introduction

Interspecific competition still focuses the attention of ecologists. Separation of habitat niches is one of the most important mechanisms diminishing competition and allowing coexistence of ecologically similar species of mammals (Schoener 1974, Morse 1980, Neet and Hausser 1990). For shrews, studies of the habitat preferences of individual species or pairs of competing species are now being replaced by investigations of the multi-species communities (Sheftel 1994, Churchfield *et al.* 1997, Castién and Gosálbez 1999). Similarly, simple interspecific comparisons of shrews at the macroscale have given way to analyses of subtle relationships between microhabitat preferences and foraging behaviour or body size (Dickman 1988, Ellenbroek and Hamburger 1991, Churchfield 1994, Churchfield and Sheftel

1994, Ohdachi 1995, Rychlik 1997). Meanwhile, shrews have proved to be excellent models to verify theories and hypotheses on coexistence, competition and optimal foraging (Barnard and Brown 1981, Churchfield 1991b, Kirkland 1991, Hanski 1992, 1994, Vogel *et al.* 1998).

Shrews often display high levels of interspecific overlap of habitat niches (Spencer and Pettus 1966, Brown 1967, Wrigley *et al.* 1979, Churchfield *et al.* 1997, Castién and Gosálbez 1999). However, certain segregation of habitat niches is usually observed. It relied on selection of places differing with regard to the following microhabitat factors: density and type of plant cover, distance to water, soil wetness or water level, soil type or richness, litter layer, and quantity of woody debris (Spencer and Pettus 1966, Brown 1967, Hawes 1977, Wrigley *et al.* 1979, Terry 1981, Neet and Hausser 1990, Sheftel 1994, Shvarts and Demin 1994, Dickman 1995, Lee 1995, Castién and Gosálbez 1999). In some cases separation of habitat optima or mutual habitat exclusion has been observed (Hawes 1977, Neet and Hausser 1990, Sheftel 1994).

In the present study, the shrew community of four species coexisting in wet habitats along a small stream was analysed. The shrew community included two semiaquatic species, *Neomys anomalus* Cabrera, 1907 and *N. fodiens* (Pennant, 1771), and two terrestrial species, *Sorex araneus* Linnaeus, 1758 and *S. minutus* Linnaeus, 1766. This is the first study of habitat preferences in a shrew community including two semiaquatic species.

The macrohabitat preferences of European shrews are well known. The two Neomys species live mainly along small water courses and ponds, and in swamps and marshy meadows; the two Sorex species are most abundant in thick grass, bushy scrub and deciduous woodland (Dehnel 1950, Aulak 1970, Pucek 1981, Churchfield 1991a). However, there are still some discrepancies. For example, according to Churchfield (1991a), S. minutus prefers grassland over woodland, whereas according to Pucek (1981), S. minutus lives mainly in deciduous and mixed forests. S. minutus tends to select wetter biotopes than S. araneus in NE Poland, but in other regions the opposite is the case (Pucek 1981). In Białowieża Forest macrohabitat preferences of these two species differ: S. araneus prefers damp oak-hornbeam forest and spruce and pine forests, whereas S. minutus is most frequent in sedge swamps and bog pine forests (Aulak 1970).

The microhabitat preferences of the four species are poorly investigated. It can be assumed that microhabitat preferences of shrews are determined largely by their body size, foraging modes and food preferences (Yoshino and Abe 1984, Ellenbroek and Hamburger 1991, Churchfield 1994, Churchfield and Sheftel 1994, Ohdachi 1995, Churchfield *et al.* 1997). Comparative studies of the foraging behaviour of *S. araneus* and *S. minutus* have suggested vertical segregation of their foraging microhabitats, with *S. araneus* foraging mainly in litter and the upper layer of the soil and *S. minutus* foraging on the ground surface and low vegetation (Churchfield 1980, Dickman 1988, Ellenbroek and Hamburger 1991). These differences have been demonstrated by examination of diets and prey preferences

(Pernetta 1976, Butterfield *et al.* 1981, Bauerova 1984, Churchfield 1994, Rychlik and Jancewicz 1996).

Foraging behaviour of N. fodiens and N. anomalus has been examined under many experimental conditions (Ruthardt and Schröpfer 1985, Rychlik and Jancewicz 1996. Rychlik 1997, 1999a, b. Vogel et al. 1998). It has been found that (1) N. fodiens is able to forage in both deep and shallow water, whereas N. anomalus can only forage successfully in shallow water; (2) dense vegetation cover is more important for N. anomalus than N. fodiens. Diet analyses have supported these conclusions for N. fodiens (eg Wolk 1976, Kuvikova 1985, DuPasquier and Cantoni 1992, Castién 1995), but only few data on the diet of N. anomalus are available (Niethammer 1977, 1978, Kuvikova 1987, Ramalhinho 1995). Nevertheless, these findings, along with some information on the microhabitat preferences of these two species (Niethammer 1977, 1978, Schröpfer 1985, Andéra 1993, 1995, Ramalhinho 1995), led Rychlik (1997) to put forward the following hypothesis about microhabitat preferences of the two water shrews: N. fodiens prefers sites with direct access to deep water and steep, structured banks, whereas N. anomalus prefers places with access to shallow water under dense vegetation cover. That is, as for Sorex, some vertical segregation of foraging microhabitats is expected also in the two Neomys species.

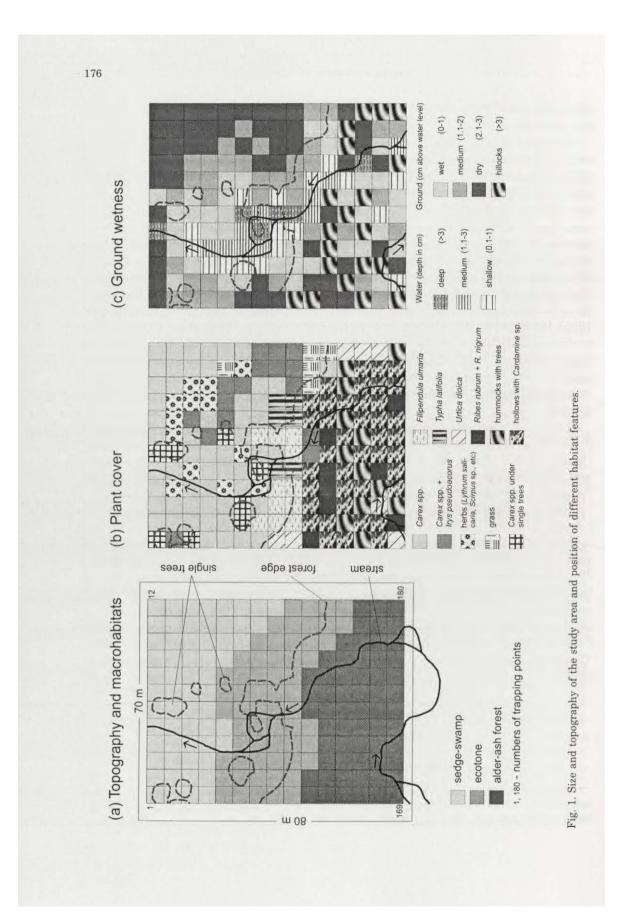
Thus, the aims of the present field investigations were: (i) to describe habitat preferences of the four shrew species in the community under study, (ii) to verify the hypothesis about differences in microhabitat preferences between N. fodiens and N. anomalus, and (iii) to test the hypothesis about vertical segregation of foraging microhabitats among the four species.

Interspecific differences at the micro- rather than macroscale are expected in habitat preferences of small mammals (Seagle 1985). However, because coexisting species may overlap extensively in one niche dimension and only slightly in another, more than one dimension of habitat niches should be examined (Schoener 1974). Therefore, one macrohabitat factor (plant community) and three microhabitat factors (plant cover type, distance to the stream and wetness of the ground) were analysed in the present study. Significant differences in habitat preferences of small mammals over successive years indicate that studies on habitat preferences have to continue for a considerable period (Aulak 1970, Raczyński *et al.* 1983). Therefore, data from a 9-year-period (1988–1996) are analysed in the present study.

## Material and methods

### Habitat analysis of the study area

The study area (in size  $80 \times 70$  m, 5600 m<sup>2</sup>) was localised in the valley of Narewka river in forest compartment 426 of the Białowieża Forest (E Poland). An asphalt road was 3 m away from the north-eastern side of the plot and a stream crossed through the plot (Fig. 1a).



The area included three macrohabitats: tussock-sedge swamp (*Caricetum appropinquatae* from alliance *Magnocaricion*), streamside alder-ash forest (*Circaeo-Alnetum* from alliance *Alno-Padion* according to Faliński 1986) and the ecotone between them. [The term 'macrohabitat' is of course not at a global scale (as tundra, taiga, etc) in this paper, but it is used for comparison with features analysed at a microscale]. The ecotone was determined arbitrary in such a way that each macrohabitat was represented by an equal area, it was represented on both sides of the projections of tree crowns at forest edge and it comprised patches of *Filipendula ulmaria* (Fig. 1).

During the summers of 1990–1992 the following characteristics were mapped: course of the stream, projections of tree crowns in sedge swamp and at forest edge, position of patches of dominating herbaceous and shrubby plants, position of standing tree trunks, stumps and fallen logs, and localisation of hummocks and hollows. For each trapping point the minimal distance to the stream was measured and, following the method of Tast (1966), the category of vegetation cover prevailing 1 m around the point was determined. Plant species or genera which constituted  $\geq 40\%$  of cover within a given patch were considered. Eleven categories of plant cover were distinguished and their distribution is shown in Fig. 1b.

Since 1990, simultaneously with each trapping session, mean wetness of the ground and the depth of stagnant or flowing water (if present) 1 m around each trapping point were estimated at midday. The average ground wetness and water level at each trapping point were calculated for all 19 trapping sessions and seven categories were distinguished (Fig. 1c). The depth of the stream usually ranged from 3 to 20 cm and changed according to precipitation.

### **Trapping procedure**

The study plot included 180 trapping points distributed in a grid at 5-m-spacing. Trapping points were in the centre of each square shown in Figs 1 and 2. Usually wooden-box live-traps were used, except in 1988 when metal-cone pitfalls were used instead and in 1993–1994 when both types of traps were employed. Minced meat was always put as the bait into pitfalls and into box live-traps in 1993–1994. Usually, traps were open 24 hours non-stop and patrolled every 4–5 hours. In 1988, all *N. anomalus*, *N. fodiens* and *S. araneus*, and in 1993–1994 all shrews, were taken to the laboratory. All other animals captured were released at the point of capture.

Between 1988 and 1996, there were 19 trapping sessions. These lasted from 4 to 15 days (mean 8.7 days, median 10 days) and took place between June and September, except one trapping session in October 1988 and one in May 1990. Total trapping effort was 435 882 trap-hours (86%) for box-traps plus 72 273 trap-hours (14%) for pitfalls.

## Data analysis

Particular trapping sessions differed with regard to number of trapping points used, number of traps (one or two) set at one point and hours the traps were open. Therefore, the total numbers of captures in each trapping point were standardised, ie divided by the total numbers of hours the point was open and the numbers of traps set at that point. Next, the values obtained were converted into percentages (shown in Fig. 2).

Preferences for all habitat features were estimated and expressed by Ivlev's electivity index (Jacobs 1974). Interspecific differences in habitat preference were estimated by interspecific overlap according to a formula modified from Pianka (1973). Two-dimensional factor space analysis (Sheftel 1994) was used to assess simultaneously the influence of wetness and distance to the stream. Habitat niche breadths (indices of habitat diversity) were estimated according to the formula given by Churchfield *et al.* (1997). Mann-Whitney Two Sample (GraphPAD InStat 1.13 1990), Wilcoxon Signed Ranks (SYSTAT 5.01 1992) and Goodness of Fit tests were used in statistical analyses. See Rychlik (2000) for more details on methods.

## Results

In total, 2216 captures (including recaptures) of 14 mammal species were recorded. This included: 179 captures (152 in box-traps + 27 in pitfalls) of N. anomalus, 343 (282+61) of N. fodiens, 610 (418+192) of S. araneus, and 133 (49+84) of S. minutus. The dominant rodents were Clethrionomys glareolus (530 captures) and Microtus oeconomus (313).

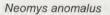
The spatial distributions of all shrew captures are shown in Fig. 2 as percentages of captures recorded at particular trapping points. For *S. araneus* this


3 / 0

Neomys fodiens

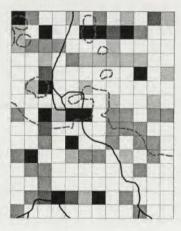
Sorex araneus

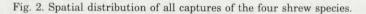
0 0.5 1 1.5 2 Percent of captures





Sorex minutus





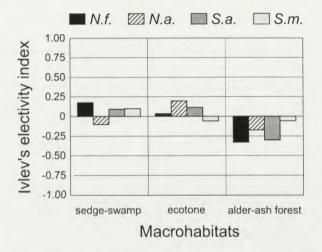


Fig. 3. Comparison of macrohabitat preferences of the four shrew species, expressed by Ivlev's electivity index. N.a. – Neomys anomalus, N.f. – N. fodiens, S.a. – Sorex araneus, S.m. – S. minutus.

distribution was very uniform, for S. minutus it was very clustered and for the two Neomys species it was intermediate with anomalus more clustered than fodiens. N. fodiens was more frequent in sedge-swamp (48% of captures) than in the ecotone (35%) and forest (17%) (Figs 1a and 2). N. anomalus was mainly trapped in the ecotone (50%) and it was less frequent in sedge-swamp (27%) and alder-ash forest (23%). In N. fodiens most points of high trappability were close to the stream, whereas in N. anomalus they were some distance from the stream. S. araneus was more frequent in sedge-swamp (40%) and the ecotone (42%) than in forest (18%), and places of high trappability were quite far from the stream. S. minutus was rather equally frequent in all macrohabitats (40, 30 and 30% respectively for swamp, the ecotone and forest), and some places of high trappability of this species were close to the stream.

The comparison of macrohabitat preferences (Fig. 3) showed that the four species displayed neither strong preference nor avoidance of sedge-swamp and the ecotone. However, N. anomalus displayed a tendency to avoid sedge-swamp and to prefer the ecotone. Alder-ash forest was avoided by N. fodiens and S. araneus. In contrast, S. minutus displayed some tolerance for this macrohabitat.

Analysis of plant cover preferences (Fig. 4) revealed that *N. fodiens* preferred *Carex* patches but avoided grass patches and all forest microhabitats. *N. anomalus* preferred places with *Carex* spp. under single trees and hummocks with trees but avoided all other types of plant cover in forest. *S. araneus* preferred places with *Carex* spp. under single trees and avoided all forest microhabitats except hummocks with trees. Like *N. anomalus*, *S. minutus* preferred places with *Carex* spp. under single trees and hummocks with trees. But *S. minutus* preferred places of *Typha latifolia* which were rather avoided by *N. anomalus*.

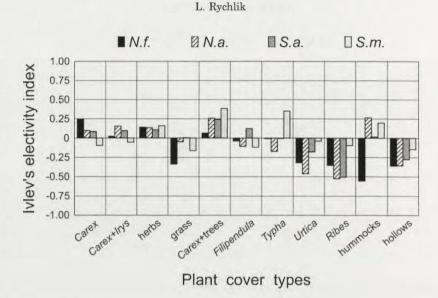


Fig. 4. Comparison of plant cover preferences of the four shrew species.

N. fodiens preferred places at a distance of 0-0.5 m from the stream (Fig. 5). It was more frequent here than N. anomalus, whereas the two Sorex species tended to avoid such places. N. fodiens avoided places at distances greater than 5 m from the stream. N. anomalus displayed a tendency to prefer places directly at the stream and at distances 10.1-15 m from the stream but rather avoided all places at distances >15 m. S. araneus tended to avoid all places closer than 10 m from the stream and to prefer all places at distances >10 m. In contrast, S. minutus preferred places only 0.6-2 m away from the stream and avoided places at distances >20 m.

Fig. 6 shows that both *Neomys* species preferred places with water of depth 1.1-3 and >3 cm and both avoided hillocks. *N. fodiens* avoided all places above the water level. *S. araneus* tended to prefer only dry places and to avoid shallow water and hillocks. *S. minutus* avoided places with water 1.1-3 cm deep.

Interspecific overlaps (Table 1) in the spatial distribution of captures were significantly lower (mean  $\pm$  SE = 40.3  $\pm$  5.9%) than in preferences to different features of habitat (91.3  $\pm$  1.6%; Wilcoxon test: Z = 2.2, p = 0.03). The highest overlaps in both capture distribution and mean microhabitat preferences were between N. anomalus and S. araneus. These species overlapped considerably also in macrohabitat preferences. The overlaps between the two Sorex species were high in all categories. The lowest overlaps were: between N. anomalus and S. minutus in capture distribution, between N. anomalus and N. fodiens in macrohabitat preferences. N. fodiens and S. minutus in microhabitat preferences. N. fodiens and S. minutus in microhabitat preferences. N. fodiens and S. minutus in microhabitat preferences. N. fodiens and S. araneus were very similar in macrohabitat and plant cover preferences but they clearly differed in preferences relating to distance to the

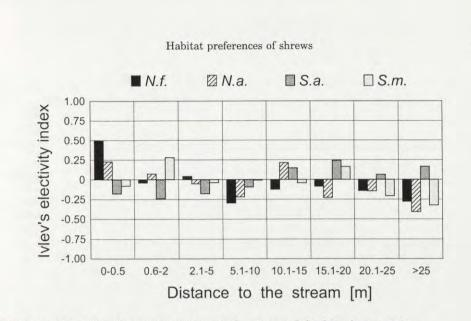


Fig. 5. Comparison of preferences in distance to the stream of the four shrew species.

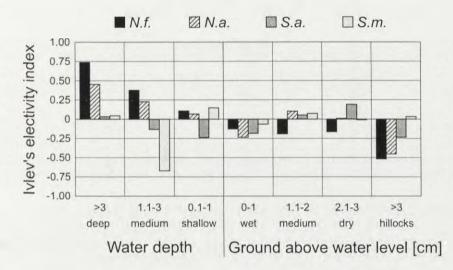


Fig. 6. Comparison of preferences in ground wetness of the four shrew species.

stream and ground wetness, so the mean overlap between their microhabitat preferences was low.

Generally, the interspecific overlaps in all habitat categories were quite high (Table 1). However, the overlaps in distance to the stream and wetness were significantly lower than in macrohabitat and plant cover (Wilcoxon test: Z = 2.9, p = 0.004). This fact suggests that the first two factors were more important than the two latter in reducing overlaps in capture spatial distribution.

Table 1. Comparison of interspecific overlaps (in %) in capture space distribution of shrews, in their preferences to different features of habitat, and in mean microhabitat preferences. N.a. – Neomys anomalus, N.f. – N. fodiens, S.a. – Sorex araneus, S.m. – S. minutus.

Feature	N.a./N.f.	N.a./S.a.	N.a./ S.m.	N.f./S.a.	N.f./S.m.	S.a./ S.m.
1. Capture distribution	39.4	63.9	24.3	43.2	26.0	44.8
2. Macrohabitat	91.4	96.6	91.5	98.7	96.7	96.0
3. Plant cover	95.9	99.0	94.4	97.1	87.4	95.2
4. Distance to stream	87.1	92.7	89.7	75.3	79.5	92.9
5. Ground wetness	89.3	95.4	95.3	78.7	81.6	94.3
6. Mean for rows 3–5	90.8	95.7	93.1	83.7	82.8	94.1

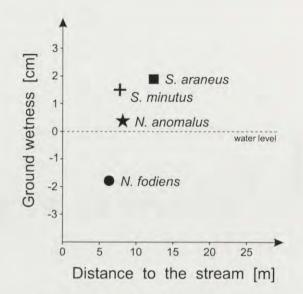


Fig. 7. Distinction between the four species of shrews with regard to mean distance to the stream and mean ground wetness (positive values – height of ground above water level, negative values – depth of water) at places they were captured, plotted in the two-dimensional factor space.

Therefore, mean distance to the stream and mean wetness at places of captures were chosen to show the habitat preferences of these species in the two-dimensional factor space (Fig. 7). The values for *N. fodiens* differed significantly from those for the three other species (Mann-Whitney test: U = 4529.5 to 16 993.0, p < 0.001 to p < 0.03 for distance to the stream and U = 1950.5 to 12 329.0, p < 0.001 for wetness). Also the differences between *N. anomalus* and *S. araneus* were significant (U = 12 881.5, p < 0.001 and U = 8840.5, p < 0.001, respectively). The two Sorex species did not differ with regard to mean wetness of capture sites (U = 3964.0, p = 0.29), but *S. minutus* was trapped significantly closer to the stream

Table 2. Comparison of niche breadths of the four shrew species with regard to different features of habitat and in mean microhabitat niches.

Feature	N. fodiens	N. anomalus	S. araneus	S. minutus	
1. Macrohabitat	1.02	1.04	1.04	1.09	
2. Plant cover	1.73	1.98	2.03	2.17	
3. Distance to stream	1.85	1.84	1.91	1.92	
4. Ground wetness	1.86	1.78	1.59	1.70	
5. Mean for rows 2–4	1.81	1.87	1.84	1.93	

than S. araneus (U = 3584.0, p < 0.001). The differences between N. anomalus and S. minutus were insignificant (U = 3310.5, p = 0.85 for distance to the stream and U = 1413.0, p < 0.12 for wetness), but S. minutus tended to select drier places than N. anomalus. Thus, this analysis also showed that N. fodiens was captured in wet places close to the stream, S. araneus was captured in dry places distant from the stream, and N. anomalus and S. minutus were trapped in places with intermediate features.

Generally, breadths of macrohabitat niches were less differentiated than those of microhabitat niches (Table 2). Niche breadths for plant cover were the most variable, and those for ground wetness were second. Microhabitat niches were the narrowest in *N. fodiens* and the broadest in *S. minutus*. Niche breadths of *N. anomalus* and *S. araneus* were very similar and intermediate to the two other species. *S. araneus* was rather unselective with regard to plant cover but it tolerated very narrow range of ground wetness.

## Discussion

It could be suggested that variable trapping procedure was a shortcoming of this study. However, this is unlikely to be important for several reasons: (1) different trapping efforts at particular points and habitat categories were taken into account by the standardisation of data on trapping success, (2) 72.5% of captures of all shrews were recorded during the 11 'regular' trapping sessions (in 1990–1992 and 1996) and only 27.5% during the remaining 8 sessions, and (3) in spite of variable trapping procedures, distinct interspecific differences in habitat preferences have been found in other studies (Spencer and Pettus 1966, Yalden *et al.* 1973, Wrigley *et al.* 1979).

Pitfall traps have usually been found to be more effective than box-traps in trapping shrews (eg Croin Michielsen 1966, Maddock 1992), especially the small species (Brown 1967, Shvarts and Demin 1994). In the present study, the ratio of box-trap to pitfall trapping effort was 6.0 (I used mostly box-traps to collect faeces of shrews, which was impossible from pitfalls). The ratios of box-trap to pitfall

trapping success did not differ significantly from 6.0 in N. anomalus (5.6), N. fodiens (4.6) and S. araneus (2.2), but was significantly lower in S. minutus (0.6; Goodness of Fit test: G = 5.128, p < 0.05). This suggests that my box-traps were not sensitive enough for S. minutus and its space use was underestimated. Therefore, the conclusions on habitat preferences of this species should be considered with caution.

## **Interspecific differences**

The shrews studied did not display clear differences in macrohabitat preferences. This fact is consistent with the prediction of Seagle (1985) and similar to the results of Yudin (1962) and Castién and Gosálbez (1999). In contrast, Aulak (1970), Sheftel (1994) and Churchfield *et al.* (1997) found that *N. fodiens* preferred different macrohabitats from *S. minutus* and *S. araneus*. But in my study only three very similar macrohabitats (eg with regard to ground wetness) were analysed, whereas in the studies of Aulak, Sheftel and Churchfield *et al.* 7–11 very variable biotopes were compared, which surely allowed shrews to display greater differentiation in their preferences.

Avoidance of alder-ash forest by the S. araneus found in the present study is in contrast to many observations of its preference to different types of woodland (Yudin 1962, Yalden et al. 1973, Schröpfer 1990, Shvarts and Demin 1994), and especially to earlier findings that common shrews were particularly frequent in alder forest (Raczyński et al. 1983) and riparian alder-spruce forest (Churchfield et al. 1997). Yalden et al. (1973) captured no pigmy shrews in woodland or woodland-edge, whereas I captured 30% of S. minutus in forest. Similarly, this species has been found to be frequent in different kinds of forest throughout the Palearctic (Yudin 1962, Aulak 1970, Raczyński et al. 1983, Schröpfer 1990, Shvarts and Demin 1994).

In the present study, type of plant cover seemed to play only small role in habitat niche segregation of shrews in line with other studies showing greater importance of density of plant cover (Terry 1981, Dickman 1995, Castién and Gosálbez 1999). For example, *N. fodiens* preferred places with denser bushes and herbs than *S. minutus* and *S. coronatus* (Castién and Gosálbez 1999). Andéra (1993, 1995) found that *N. fodiens* was more frequent than *N. anomalus* on stream and river banks with poor vegetation cover. In contrast, *N. anomalus* was more frequent than *N. fodiens* in places with dense cover of hygrophilous plants. Also Ramalhinho (1995) found that *N. anomalus* preferred places with dense vegetation cover. This means that the factor of plant cover density should be included in future investigations of microhabitat preferences of these species.

Most shrew species preferred patches of *Carex* spp. under single trees and hummocks with trees. Possibly, these microhabitats afforded good shelters and nests among tree roots and in crevices between sedge-tussocks and tree trunks.

Distance to the stream and ground wetness appeared to be microhabitat factors of high significance in niche segregation of the species under study. The following

order from the most to the least hydrophilous species was found: N. fodiens, N. anomalus, S. minutus and S. araneus. This result is generally consistent with the literature (eg Yudin 1962, Sheftel 1994, Shvarts and Demin 1994) but some dissimilarities should be noted. Ramalhinho (1995) trapped most individuals of N. anomalus at considerable distances from water and only a few directly at the edge of rivers or streams, whereas in my study N. anomalus was quite frequent within 2 m of the stream. Although N. fodiens clearly preferred places 0-0.5 m from the stream, most of captures of this species were recorded at distance > 5 m and some even > 25 m away the stream. This is in contrast to van Bemmel and Voesenek (1984) who captured all N. fodiens within 0.5 m of the bank edge of peat pits. But it has been reported previously that sometimes N. fodiens wanders far from water (Dehnel 1950, Aulak 1970). In my study both N. fodiens and N. anomalus were similar in preference to places 0-0.5 m from the stream and flooded with > 1 cm of water. However, it has been found in other studies that N. fodiens prefers places with access to water > 25 cm deep, fast water flow and steep and diversified banks (Niethammer 1977, 1978, van Bemmel and Voesenek 1984, Schröpfer 1985), whereas N. anomalus seems to select stream stretches with weak water flow (Niethammer 1977, 1978). Therefore, a detailed analysis of bank structure and water flow may reveal interesting differences between N. fodiens and N. anomalus.

The mean distances to water were 6.4 m for captures of N. fodiens, 7.7 m for S. minutus and 12.4 m for S. araneus in my study, compared with 9.2 m for N. fodiens, 16.6 m for S. coronatus (the sibling species to S. araneus) and 22.3 m for S. minutus in the study of Castién and Gosálbez (1999). The most striking difference between the two studies involves S. minutus. In the present study, S. araneus preferred much drier ground than N. fodiens did, but only slightly drier than S. minutus. The same situation was found by Sheftel (1994) in western Siberia. However, in other studies (Yudin 1962, Aulak 1970, Butterfield et al. 1981) pigmy shrews preferred wetter places (with muddy or peaty ground) which were avoided by common shrews. Therefore, their microhabitat preferences need further study.

As to the poorly investigated *N. anomalus*, the results obtained suggest that this species prefers places some distance from streams, flooded with shallow or medium water, covered by *Carex* spp., and close to trees. In contrast, *N. fodiens* prefers sites with direct access to streams and deep water. Therefore, the hypothesis on differences in microhabitat preferences of the two *Neomys* species, proposed earlier (Rychlik 1997), cannot be rejected.

The microhabitat differences allowed or obliged the two water shrews to use different foraging modes: wading by N. anomalus and diving by N. fodiens, which is in accordance with Rychlik's (1997) prediction. S. araneus preferred dry ground where it could use epigeal and their preferred hypogeal foraging modes (Churchfield 1994). The microhabitat preferences of S. minutus included ground of different wetness and sedge-tussocks where this species could use its epigeal foraging mode (Churchfield 1994). Therefore, also the hypothesis about vertical segregation of foraging microhabitats of the four species cannot be rejected.

Although interspecific differences were not high, the largest shrew, N. fodiens, displayed the narrowest habitat niches, the smallest shrew, S. minutus, displayed the broadest niches, and the medium-sized species – intermediate niches. [The only exception, the broadest niche of N. fodiens with regard to wetness, probably occurred because N. fodiens was able to utilise all places, whereas other species were unable to use the wettest places]. This result suggests that N. fodiens is a habitat specialist and S. minutus is a generalist. Data of other authors (eg Yudin 1962, Sheftel 1994, Churchfield et al. 1997) suggest the same. For example, in western Siberia, macrohabitat niche breadth was 0.71 for N. fodiens and 1.57 for S. minutus (Churchfield et al. 1997). In the Pyrenees, microhabitat niche breadths were less differentiated (0.80 for N. fodiens and 0.83 for S. minutus) but the same tendency was found (Castién and Gosálbez 1999). Interestingly, trophic niche breadths of these species were in the opposite direction: 3.01 for N. fodiens and 2.58 for S. minutus (Churchfield 1991b) or 3.72 and 2.92, respectively (Castién and Gosálbez 1999). Intermediate breadths of trophic niche were found in S. araneus (2.67; Churchfield 1991b) and S. coronatus (3.69; Castién and Gosálbez 1999). These facts suggest that an inverse relation may exist between breadths of trophic and habitat niches of shrews: trophic specialists have broad habitat niches, whereas trophic generalists possess narrow habitat niches.

This idea can be justified in the following way: a trophic generalist, which is able to eat variable prey (terrestrial and aquatic, small and large), can satisfy its food requirements within a small area and few habitats. Thus, *N. fodiens*, living along stream banks, has simultaneous access to both aquatic and terrestrial resources and it is not obliged to utilise other habitats. In contrast, a trophic specialist, such as *S. minutus*, is only able to utilise small epigeal prey and has to search for its special food over a larger area and in more different habitats. In fact, *N. fodiens* has a much smaller home ranges (eg Lardet 1988) than *S. minutus* (eg Croin Michielsen 1966). On the other hand, the idea is consistent with the theory that habitat specialists, being superior competitors to generalists, select better habitats and maintain them against generalists (Colwell and Fuentes 1975, Seagle 1985). In the shrew guild that I studied, *N. fodiens* was the largest species and perhaps dominated over the three other species. Thus, it could occupy few optimal microhabitats. However, these relationships need further thorough investigations.

### Interspecific similarities

The intergeneric overlaps in macrohabitat preferences were high in the present study and they were even slightly higher than the overlap between S. araneus and S. minutus. This is in contrast to the situation in Siberia where overlap in macrohabitat preferences between these two Sorex species (92.4%) was much higher than the intergeneric overlaps (20.5% for N. fodiens vs S. araneus and 24.3% for N. fodiens vs S. minutus; Churchfield et al. 1997). This difference may be explained by the possibility that too few and too similar macrohabitats were studied

in my work. However, my results confirm the high similarity of macrohabitat preferences between S. araneus and S. minutus. On the other hand, the overlaps in microhabitat preferences (highest between S. araneus and S. minutus, lowest between N. fodiens and S. minutus, and intermediate between N. fodiens and S. araneus) resemble those in the equivalent shrew community in the Pyrenees: 74% between S. coronatus and S. minutus, 53% between N. fodiens and S. minutus, and 69% between N. fodiens and S. coronatus (Castién and Gosálbez 1999).

Throughout the distribution of the Soricidae, wet habitats are the most productive in terms of biomasses and densities of prey and they are inhabited by the highest densities and numbers of coexisting shrew species (Spencer and Pettus 1966, Brown 1967, Wrigley *et al.* 1979, Schröpfer 1990, Kirkland 1991, Shvarts and Demin 1994, Churchfield *et al.* 1997). Therefore, it is possible that my study area included habitats which offered very rich resources and the shrews coexisted under weak competitive interactions. This could explain why the breadths of habitat niches were so similar and the interspecific overlaps in macrohabitat preferences were so high.

Alternatively, strong competition could act among these species, but other mechanisms than differentiation of habitat preferences were also responsible for separation of their ecological niches. This idea is supported by the fact that interspecific overlaps in space distribution of capture were low. Among possible mechanisms are interspecific territoriality (eg Neet 1989), scent and vocal communication (eg Hawes 1976, Krushinska and Rychlik 1993) and differences in activity rhythms (eg Voesenek and van Bemmel 1984). Thus, further study is required in both the field and laboratory.

Acknowledgements: I am very grateful to Prof Z. Pucek for inspiring this study and scientific supervision; to W. Adamowski and A. Keczyński for help in habitat analysis; to A. Arasim, S. Bogdańska, A. Buszko, S. Buszko, J. Hejduk, E. Jancewicz, G. Karbowiak, J. Krawczyk, E. McNeish, M. Rychlik, L. Siemieniuk, M. Szuma, L. Szymura and O. Wood for field and technician assistance; to Z. Pucek, J. B. Searle, J. R. E Taylor and J. M. Wójcik for critical comments on earlier versions of the manuscript.

## References

- Andéra M. 1993. Distribution of the Miller's water shrew (Neomys anomalus) in Czechoslovakia. Folia Musei Rerum Naturalium Bohemiae Occidentalis, Zoologica 37: 1–37.
- Andéra M. 1995. The status and conservation needs of the Miller's water shrew (Neomys anomalus) in the Czech Republic. [In: Proceedings of the "Seminar on the biology and conservation of European desmans and water shrews (Galemys pyrenaicus, Desmana moschata, Neomys spp.)", Ordesa, Spain, 7-11 June 1995]. Council of Europe, Strasbourg, T-PVS (95) 32: 41-43.
- Aulak W. 1970. Small mammal communities of the Białowieża National Park. Acta Theriologica 15: 465–515.
- Barnard C. J. and Brown C. A. J. 1981. Prey size selection and competition in the common shrew (Sorex araneus). Behavioral Ecology and Sociobiology 8: 239-243.
- Bauerova Z. 1984. The food eaten by Sorex araneus and Sorex minutus in a spruce monoculture. Folia Zoologica 33: 125–132.

Bemmel A. C. van and Voesenek L. A. C. J. 1984. The home range of Neomys fodiens (Pennant, 1771) in the Netherlands. Lutra 27: 148–153.

- Brown L. N. 1967. Ecological distribution of six species of shrews and comparison of sampling methods in the central Rocky Mountains. Journal of Mammalogy 48: 617–623.
- Butterfield J., Coulson J. C. and Wanless S. 1981. Studies on the distribution, food, breeding biology and relative abundance of the pygmy and common shrews (*Sorex minutus* and *S. araneus*) in upland areas of northern England. Journal of Zoology, London 195: 169–180.
- Castién E. 1995. The diet of *Neomys fodiens* in the Spanish western Pyrenees. Folia Zoologica 44: 297-303.
- Castién E. and Gosálbez J. 1999. Habitat and food preferences in a guild of insectivorous mammals in the Western Pyrenees. Acta Theriologica 44: 1–13.
- Churchfield S. 1980. Subterranean foraging and burrowing activity of the common shrew. Acta Theriologica 25: 451-459.
- Churchfield S. 1991a. Family Soricidae (Shrews). [In: The handbook of British mammals, Corbet G. B. and Harris S., eds]. Blackwell Scientific Publications, Oxford: 49–80.
- Churchfield S. 1991b. Niche dynamics, food resources, and feeding strategies in multispecies communities of shrews. [In: The biology of the Soricidae. J. S. Findley and T. L. Yates, eds]. The Museum of Southwestern Biology, University of New Mexico, Albuquerque: 23-34.
- Churchfield S. 1994. Foraging strategies of shrews, and the evidence from field studies. [In: Advances in the biology of shrews. J. F. Merritt, G. L. Kirkland Jr and R. K. Rose, eds]. Special Publication of Carnegie Museum of Natural History No. 18, Pittsburgh: 77–87.
- Churchfield S. and Sheftel B. I. 1994. Food niche overlap and ecological separation in a multi-species community of shrews in the Siberian taiga. Journal of Zoology, London 234: 105–124.
- Churchfield S., Sheftel B. I., Moraleva N. V. and Shvarts E. A. 1997. Habitat occurrence and prey distribution of a multi-species community of shrews in the Siberian taiga. Journal of Zoology, London 241: 55-71.
- Colwell R. K. and Fuentes E. R. 1975. Experimental studies of the niche. Annual Review of Ecology and Systematics 6: 281–310.
- Croin Michielsen N. 1966. Intraspecific and interspecific competition in the shrews Sorex araneus L. and S. minutus L. Archives Néerlandaises de Zoologie 17: 73-174.
- Dehnel A. 1950. Studies on the genus Neomys Kaup. Annales Universitatis Mariae Curie-Skłodowska, Sectio C 5: 1–63. [In Polish with Russian and English summaries]
- Dickman C. R. 1988. Body size, prey size, and community structure in insectivorous mammals. Ecology 69: 569–580.
- Dickman C. R. 1995. Diets and habitat preferences of three species of crocidurine shrews in arid southern Africa. Journal of Zoology, London 237: 499-514.
- DuPasquier A. and Cantoni D. 1992. Shifts in benthic macroinvertebrate community and food habits of water shrew, *Neomys fodiens* (Soricidae, Insectivora). Acta Œcologica, Œcologia Generalis 13: 81-99.
- Ellenbroek F. J. M. and Hamburger J. 1991. Interspecific interactions between the shrews *Sorex* araneus L. and S. minutus L. (Soricidae, Insectivora) and the use of habitat a laboratory study. Netherlands Journal of Zoology 41: 32–61.
- Faliński J. B. (ed) 1986. Vegetation dynamics in temperate lowland primeval forests. Ecological studies in Białowieża forest. Dr W. Junk Publishers, Dordrecht: 1–537.
- GraphPAD InStat 1.13. 1990. GraphPAD InStat version 1.13. GraphPAD Software, San Diego, CA.
- Hanski I. 1992. Insectivorous mammals. [In: Natural enemies. The population biology of predators, parasites and diseases. M. J. Crawley, ed]. Blackwell Scientific Publications, Oxford: 163–187.
- Hanski I. 1994. Population biological consequences of body size in *Sorex*. [In: Advances in the biology of shrews. J. F. Merritt, G. L. Kirkland Jr and R. K. Rose, eds]. Special Publication of Carnegie Museum of Natural History No. 18, Pittsburgh: 15–26.
- Hawes M. L. 1976. Odor as a possible isolating mechanism in sympatric species of shrews (Sorex vagrans and Sorex obscurus). Journal of Mammalogy 57: 404-406.

Hawes M. L. 1977. Home range, territoriality, and ecological separation in sympatric shrews, Sorex vagrans and Sorex obscurus. Journal of Mammalogy 58: 354-367.

- Jacobs J. 1974. Quantitative measurement of food selection. A modification of the forage ratio and Ivlev's electivity index. Oecologia 14: 413-417.
- Kirkland G. L. Jr 1991. Competition and coexistence in shrews (Insectivora: Soricidae). [In: The biology of the Soricidae. J. S. Findley and T. L. Yates, eds]. The Museum of Southwestern Biology, University of New Mexico, Albuquerque: 15-22.
- Krushinska N. L. and Rychlik L. 1993. Intra- and interspecific antagonistic behaviour in two sympatric species of water shrews: *Neomys fodiens* and *N. anomalus*. Journal of Ethology 11: 11–21.
- Kuvikova A. 1985. Zur Nahrung der Wasserspitzmaus, Neomys fodiens (Pennant, 1771) in der Slowakei. Biológia (Bratislava) 40: 563-572.
- Kuvikova A. 1987. Zur Nahrung der Sumpfspitzmaus, Neomys anomalus Cabrera, 1907 (Insectivora, Soricidae) in der Slowakei. Lynx (Praha), n.s. 23: 55–62.
- Lardet J.-P. 1988. Spatial behaviour and activity patterns of the water shrew, Neomys fodiens in the field. Acta Theriologica 33: 293-303.
- Lee S. D. 1995. Comparison of population characteristics of three species of shrews and the shrew-mole in habitats with different amounts of coarse woody debris. Acta Theriologica 40: 415-424.
- Maddock A. H. 1992. Comparison of 2 methods for trapping rodents and shrews. Israel Journal of Zoology 38: 333-340.
- Morse D. H. 1980. Habitat selection. [In: Behavioral mechanisms in ecology]. Harvard University Press, Cambridge: 89-111.
- Neet C. R. 1989. Evaluation de la territorialité interspécifique entre Sorex araneus et S. coronatus dans une zone de syntopie (Insectivora, Soricidae). Mammalia 53: 329-335.
- Neet C. R. and Hausser J. 1990. Habitat selection in zones of parapatric contact between the common shrew *Sorex araneus* and Millet's shrew *S. coronatus*. Journal of Animal Ecology 59: 235–250.
- Niethammer J. 1977. Ein syntopes Vorkommen der Wasserspitzmäuse Neomys fodiens und N. anomalus. Zeitschrift für Säugetierkunde 42: 1–6.
- Niethammer J. 1978. Weitere Beobachtungen über Wasserspitzmäuse der Arten *Neomys fodiens* und *S. araneus*. Zeitschrift für Säugetierkunde 43: 313–321.
- Ohdachi S. 1995. Burrowing habits and earthworm preferences of three species of Sorex in Hokkaido. Journal of Mammalogical Society of Japan 20: 85–88.
- Pernetta J. C. 1976. Diets of the shrews Sorex araneus L. and Sorex minutus L. in Wytham grassland. Journal of Animal Ecology 45: 899–912.
- Pianka E. R. 1973. The structure of lizard communities. Annual Review of Ecology and Systematics 4: 53-74.
- Pucek Z. (ed) 1981. Keys to vertebrates of Poland. Mammals. PWN Polish Scientific Publishers, Warszawa: 1–367.
- Raczyński J., Fedyk S., Gębczyńska Z. and Pucek M. 1983. Small mammals in the middle and lower basin of the Biebrza river valley. Zeszyty Problemowe Postępów Nauk Rolniczych: 297-328. [In Polish with English summary]
- Ramalhinho M. G. 1995. Preliminary account of the biology of *Neomys anomalus* Cabrera, 1907 in Portugal. [In: Proceedings of the "Seminar on the biology and conservation of European desmans and water shrews (*Galemys pyrenaicus*, *Desmana moschata*, *Neomys* spp.)", Ordesa, Spain, 7-11 June 1995]. Council of Europe, Strasbourg, T-PVS (95) 32: 63-66.
- Ruthardt M. and Schröpfer R. 1985. Zum Verhalten der Wasserspitzmaus Neomys fodiens Pennant, 1771 unter Wasser. Zeitschrift für angewandte Zoologie 72: 49–57.
- Rychlik L. 1997. Differences in foraging behaviour between water shrews: Neomys anomalus and Neomys fodiens. Acta Theriologica 42: 351-386.
- Rychlik L. 1999a. Changes in prey size preferences during successive stages of foraging in the Mediterranean water shrew *Neomys anomalus*. Behaviour 136: 345-365.
- Rychlik L. 1999b. Food handling by the gregarious Mediterranean water shrew Neomys anomalus. Folia Zoologica 48: 161–172.

- Rychlik L. 2000. Habitat preferences of water shrews and root vole coexisting along a stream in Białowieża Primeval Forest – preliminary analyses. Säugetierkundliche Informationen, Jena 4 (24). (in press)
- Rychlik L. and Jancewicz E. 1996. [Differences in food preferences of four Soricidae species co-existing in wet habitats]. [In: Proceedings of the "Ogólnopolska Konferencja Teriologiczna – Puszczykowo '96", 23–26.05.1996]. Uniwersytet A. Mickiewicza w Poznaniu, Poznań: 24–25. [In Polish]

Schoener T. W. 1974. Resource partitioning in ecological communities. Science 185: 27-39.

- Schröpfer R. 1985. Ufergebundenes Verhalten und Habitatselektion bei der Wasserspitzmaus Neomys fodiens (Pennent, 1771). Zeitschrift für angewandte Zoologie 72: 37-48.
- Schröpfer R. 1990. The structure of European small mammal communities. Zoologische Jahrbücher. Systematik, Ökologie und Geographie der Tiere 117: 355-367.
- Seagle S. W. 1985. Competition and coexistence of small mammals in an east Tennessee pine plantation. American Midland Naturalist 114: 272-282.
- Sheftel B. I. 1994. Spatial distribution of nine species of shrews in the central Siberian taiga. [In: Advances in the biology of shrews. J. F. Merritt, G. L. Kirkland Jr and R. K. Rose, eds]. Special Publication of Carnegie Museum of Natural History No. 18, Pittsburgh: 45-55.
- Shvarts E. A. and Demin D. V. 1994. Community organization of shrews in temperate zone forests of northwestern Russia. [In: Advances in the biology of shrews. J. F. Merritt, G. L. Kirkland Jr and R. K. Rose, eds]. Special Publication of Carnegie Museum of Natural History No. 18, Pittsburgh: 57-66.
- Spencer A. W. and Pettus D. 1966. Habitat preference of five sympatric species of long-tailed shrews. Ecology 47: 677-683.

SYSTAT 5.01. 1992. SYSTAT version 5.01 for Windows. SYSTAT, Inc., Evanston, IL.

- Tast J. 1966. The root vole, *Microtus oeconomus* (Pallas), as an inhabitant of seasonally flooded land. Annales Zoologici Fennici 3: 127–171.
- Terry C. J. 1981. Habitat differentiation among three species of Sorex and Neurotrichus gibbsii in Washington. American Midland Naturalist 106: 119–125.
- Voesenek L. A. C. J. and Bemmel A. C. van. 1984. Intra and interspecific competition in the water shrew in the Netherlands. Acta Theriologica 29: 297–301.
- Vogel P., Bodmer C., Spreng M. and Aeschimann J. 1998. Diving capacity and foraging behaviour of the water shrew (*Neomys fodiens*). [In: Behaviour and ecology of riparian mammals. N. Dunstone and M. L. Gorman, eds]. Cambridge University Press, Cambridge: 31-47.
- Wolk K. 1976. The winter food of the European water-shrew. Acta Theriologica 21: 117-129.
- Wrigley R. E., Dubois J. E. and Copland H. W. R. 1979. Habitat, abundance and distribution of six species of shrews in Manitoba. Journal of Mammalogy 60: 505–520.
- Yalden D. W. and Morris P. A. and Harper J. 1973. Studies on the comparative ecology of some French small mammals. Mammalia 37: 257–276.
- Yoshino H. and Abe H. 1984. Comparative study on the foraging habits of two species of soricine shrews. Acta Theriologica 29: 35-43.
- Yudin B. S. 1962. [Ecology of shrews (genus Sorex) of western Siberia]. [In: Problems on the ecology, zoogeography and systematics of animals. B. S. Yudin, ed]. Nauka, Moskow: 33-134. [In Russian]

Received 16 December 1999, accepted 5 April 2000.