ACTA HYDROBIOL.	33	3/4	391-405	KRAKÓW 1990

# Caddisflies (Trichoptera) of the springs of the Kraków-Częstochowa and the Miechów Uplands (Poland)

### Stanisław Czachorowski

Teacher Training College, Department of Ecology and Environment Protection, ul. Zołnierska 14, 10-561 Olsztyn, Poland

Manuscript submitted November 2, 1989, accepted July 2, 1930

A b s tract — The caddis larvae in the examined springs represent impoverished fauna of the surrounding waters. The crenobionts sensu stricto are missing. Among the crenophiles the presence of three types of community was recorded: rheophilous crenophiles, originating from the epirhithral and metarhithral, limnophile crenophiles occurring in vernal water bodies, and limnophile crenophiles originating from fens and eutrophic still waters.

Key words: sources, caddis larvae, communities.

## 1. Introduction

Investigations of the fauna of springs have a long tradition in Europe. In Poland only a few studies have been devoted to the caddisflies of such waters: Demel (1922), Michejda (1954), Tomaszewski (1972). Additional information on this subject can be found in other works describing caddisflies in mountain running waters (Riedel 1966, Glapska 1986, Szczęsny 1986), while lists of some species from the springs of the Kraków-Częstochowa and the Miechów Uplands were presented by Szczęsny (1968), Riedel (1972) and Czachorowski (1986).

The aim of present work was to discuss the species composition and to analyse the ecological distribution of caddis larvae in the springs of the Kraków-Częstochowa and the Miechów Uplands. The paper presents the results of a part of complex investigations on the macrobenthos of the springs in this territory carried out by the Department of Ecology and Environment Protection of the Teacher Training College in Olsztyn.

# 2. Study area

A detailed description of the investigated area can be found in the paper by Biesiadka et al. (1990).

Altogether 75 springs were included in the investigations: 43 stations in the Kraków-Częstochowa Upland and 32 stations in the Miechów Upland (fig. 1). A few samples were also collected from other water

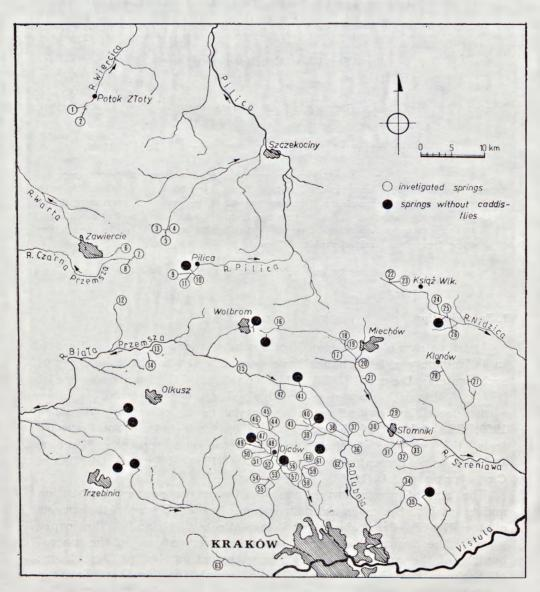


Fig. 1. Map of the study area

bodies i.e. a river and a pond, in direct hydrological contact with the investigated springs.

Among 66 springs in which the presence of caddisflies was observed (fig. 1), 5 principal hydrological types were distinguished: rheocrens, helorheocrens, helocrens, small limnocrens (area up to 5 m<sup>2</sup>), large limnocrens (area 5-400 m<sup>2</sup>).

Stations 1—3, 5—7, 13, 17, 19, 23—25, 27, 28, 30, 38, 44, 45, 47—52, 55, and 62 were considered as rheocrens, Stations 20, 26, 59 as helorheocrens, Stations 8, 12, 22, 56 as helocrens, Stations 16, 18, 29, 31, 32, 39, 40, 53, 54, 60, 61, 63 as small limnocrens, and Stations 4, 9—11, 14, 15, 21, 33, 34, 37, 41—43, 46, 58 as large limnocrens.

A more detailed hydrological and chemical description of the springs can be found in the studies by Dynowska (1979, 1983), Drzał and Dynowska (1982), and Biesiadka et al. (1990).

### 3. Material and methods

Because of the small dimensions of the spring biocoenoses and the possibility of damaging them by too frequent sampling, the field investigations were carried out in August 1985 and in May and October 1987. The larvae were oaught using a hydrobiological sampler with a triangular hoop. Near the springs the imagines, which were helpful in determination of the larvae, were caught with an entomological net.

The material which formed the basis of the present investigation included 1436 larvae belonging to 38 taxa.

To evaluate the faunal similarities between the springs, the well--known formula of Jaccard was used

$$P_{xy} = \frac{c}{a+b-c} \times 100^{0/n}$$

where:

 $P_{xy}$  — faunal similarity between springs x and y,

c - number of species common to springs x and y,

a - number of species in spring x,

b — number of species in spring y.

To estimate the species concommitance was used Jaccard's formula:

$$W_{xy} = \frac{c}{a+b-c} \times 100^{0/0}$$

where:

 $W_{xy}$  — concommitance of species x and y,

- number of stations at which species x and y appeared together,
- a number of stations with species x,

b — number of stations with species y.

To evaluate the concommitance of species the Decamps formula (Szczęsny 1986) was also used, in which besides the occurrence of a species also the statistical probability is taken into account:

where:

 $Ø_0$  — coefficient of concommitance,

A — number of stations at which species x occurred,

B — number of stations at which species y occurred,

C - number of stations common to both species,

N — total number of stations,

P — statistical probability of the concommitance of species x and y

at N stations:  $P = \frac{AB}{N}$ 

The results of computations for faunal similarity and concommitance are presented in the form of the shortest dendrite with marked grouping isolines.

#### 4. Results

4.1. General characteristics of the Trichoptera of the examined springs

In the collected material 38 taxa were distinguished, including 31 found in the springs (Table I). Hydropsyche instabilis, H. pellucidula, Potamophylax cingulatus, Halesus digitatus, and Lasiocephala basalis occurred only in a river near the hillside springs, while Holocentropus picicornis and Anabolia furcata were caught in a pond near the spring.

The numbers of the particular taxa ranged from 1 to 306, with Drusus trifidus, Plectrocnemia conspersa, and Potamophylax nigricornis having the highest. Younger larval stages of Chaetopterygini were also numerous. These taxa were also characterized by the greatest frequency.

With respect to frequency structure the sporadic species (found at one or two stations) decidedly prevailed (fig. 2). Species of high frequency were very few. This fact indicates the great individuality of the studied springs.

Table I. Quantitative comparison of the collected caddis larvae nad their distribution in the springs of the Kraków-Częstochowa and Miechów Uplands. N - number of specimens; D - dominance (%); F - frequency (number of stations); R - rheocrens; RH - helorheocrens; H helocrens; SL - small limnocrens; LL - large limnocrens

The weat	Springs							
Taxa	N	D	F	R	RH	н	SL	LL
1. Rhyacophila fasciata Hag.	24	1.67	8	7	1.000	-		
2. — pubescens (?) Pict.	1	0.06	1	1				
3. — sp. Pict.		0.20	3					1
4. Hydropula sp. Dal.	28	1.95	3					28
5 Plectrocnemia conspersa (Curt.)	217	17.20	45	139 2	33	12	30	17
<ol> <li>6. Holocentropus picicornis (Steph.)</li> <li>7. Tinodes rostocki McLach.</li> </ol>	2 2	0.14 0.14	1	20				
8. Hydropsyche instabilis (Curt.)	14	0.97	2	206		41		57
9. — pellucidula (Curt.)	16	1.11	2					1
10. Apatania muliebris (?) McLach.	20	1.39	2				1	
11. Drusus trifidus McLach.	306	21.31	18	88	6	30	14	8
12. — biguttatus (Pict.)		0.06	1		4		12	
13. Ironoquia dubia (Steph.)	1	0.06	1	1		1	3	3
14. Potamophylax nigricornis (Pict.)	148	10.31	23	7		1	1	14
15 — latipennis (Curt.)	16	1.11	3	59		1	137	82
16 — cingulatus (Steph.)	:	0.06	1				1	
17. Chaetopteryx villosa (Fabr.)	9	0 63	7			1	14	2
18. — sp. Steph.	24	1.67	6			12	2	74
19. Chaetopterygini juv.	268	18 66	24					1.
20. Limnephilus rhombicus (L.)	1	0.06	1					2
21. — griseus (L.)	18	1.25	5	1		19		
22. — borealis (Zett.)	8-B	6.19	6				5	35
23. — sp. I (borealis ?)	1	0.06	1					26
24. — stigma Curt.	2	0.14	2					13
				1				1
25. — bipunctatus Curt.	20	1.39	2					1
26. — sp. (incisus?)	40	n.79	2	1				
27. — auricula Curt.	26	1.81	3	10		2	2	
28. — sp. (decipiens-nigriceps?)	17	1.18	3	1				
29. — sp II	2	0.14	2	3				
30. — sp. juv.	2	0.14	2	1				
31. Halesus digittatus (Shr.)	3	0.20	2	2				
32. Anabolia furcata Brau	12	0.83	1					
33. Sericostoma sp. Latr.	15	1.04	6					
34. Lithax obscurus (Hag.)	1	0 0 6	1					
35. Silo pallipes (Fabr.)	52	3.62	3					
36. Lasiocephala basalis (Kol.)	2	0.14	1					
37. Crunoecia irrorata (Curt.)	1	0.06	1					
38, Odontocerum albicorne (Scop.)	2.	0.14	1					
						_		

4.2. The occurrence of caddisflies in the particular types of spring

# Rheocrens

These were represented by 27 stations. 550 larvae belonging to 18 taxa were caught there, the most numerous being Drusus trifidus (206 individuals), Plectrocnemia conspersa (139 individuals), Potamophylax nigricornis (88 individuals), and the tribe Chaetopterygini (59 larvae). The highest frequency was shown by Plectrocnemia conspersa (20 stations), Potamophylax nigricornis (12 stations), and Drusus trifidus (10 stations).

## Helorheocrens

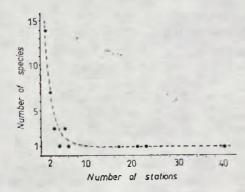
In the springs of this type 43 larvae belonging to three taxa to 11 taxa were caught. The most frequency occurring were Chaetopte-

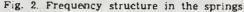
#### Helocrens

At four stations 120 larvae belonging to 10 species were caught. The most numerous were Drusus trifidus (41 individuals), Potamophylax nigricornis (30 individuals), Limnephilus bipunctatus (19 individuals), and L. borealis and Plectrocnemia conspersa (12 individuals each).

## Small limnocrens

At 14 stations representing this group of springs 121 larvae belonging to 11 taxa were caught. The most frequency occurring were Chaetopterygini (37 larvae), Plectrocnemia conspersa (30 larvae), Potamophylar





396

nigricornis, and Limnephilus griseus (14 larvae each). The highest frequency was that of Plectrocnemia conspersa (10 stations), Chaetopterygini (5 stations), and Potamophylax nigricornis (3 stations).

#### Large limnocrens

In 15 springs of this type 364 larvae belonging to 17 taxa were collected, the most numerous being Potamophylax nigricornis (82 individuals), Drusus trifidus (57 individuals), Limnephilus borealis (73 individuals), and Limnephilus sp. type incisus (35 individuals). The highest frequency was shown by Chaetopterygini (8 stations), Drusus trifidus (6 stations), and Plectrocnemia conspersa (5 stations).

## 4.3. Comparative analysis of the investigated springs

Faunal similarities between the particular springs varied from 0 to  $100^{0/0}$ . 7 groups of stations showed similarities greater than  $70^{0/0}$  (fig. 3).  $J_1 - 10$  stations: 4 large limnocrens, 2 small limnocrens, 3 rheocrens, and 1 helorheocren. In these springs the occurrence of only one species, *Plectrocnemia conspersa*, was observed.

 $J_2 - 2$  stations: large limnocren and a small limnocren. In these springs were found Plectrocnemia conspersa, Drusus trifidus, Potamophylax nigricornis, and Chaetopterygini spp. juv.

 $J_3 - 8$  stations: 3 large limnocrens, 2 small limnocrens, 2 rheocrens, and 1 helocren. Only two species, *Plectrocnemia conspersa* and *Potamophy-lax nigricornis*, occurred there.

 $J_4$  — two springs: helorheocren and large limnocren. Here occurred: Plectrocnemia conspersa, Drusus trifidus, and Potamophylax nigricornis.

 $J_5$  — two rheocrens in which only one species, Limnephilus auricula, was caught. Group  $J_6$  was also made up of two rheocrens.

 $J_7$  — two rheocrens and a large limnocren, in which only Chaetoptery-gini spp. juv. was found. However, in group  $J_{\theta}$  (2 rheocrens) only Drusus trifidus occurred.

Taking into consideration the similarities above 50%, 7 groups of springs, including 3 new ones, were distinguished.

 $J_9$  — was represented by two rheocrens in which the occurrence of *Plectrocnemia conspersa* and Chaetopterygini spp. juv. was determined.  $J_{10}$  — comprised the two groups  $J_3$  and  $J_4$  already distinguished and 6 other stations (3 rheocrens, 2 small limnocrens, and 1 helocren). The occurrence of the following taxa in these sources was observed: *Plectrocnemia conspersa*, Drusus trifidus, Potamophylax nigricornis, P.

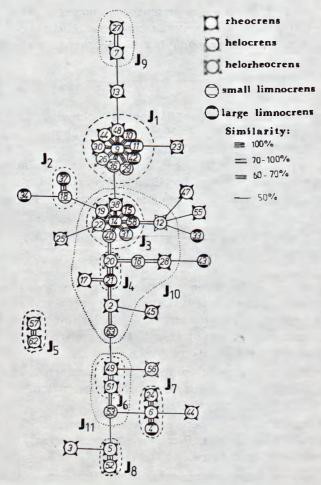


Fig. 3. Faunal similarities between all stations according to the Jaccard formula. Station numbers as in fig. 1

latipennis, Chaetopteryx sp., Chaetopterygini spp. juv., and Sericostoma sp.

 $J_{11}$  — comprised group  $J_6$  and a small limnocren. The occurrence of *Plectrocnemia conspersa*, *Drusus trifidus*, *Limnephilus borealis*, and Chaetopterygini spp. juv. was noted.

The groups of springs distinguished with this method correlate neither with the hydrological types of spring nor with springs belonging to the same catchment area. Moreover, most sources were characterized by a relatively great mutual similarity (above 50%). The dendrite drawn has a gradient (continuous) character. Between the groups a gradient of changes Plectrocnemia conspersa — Potamophylax nigricornis — Drusus trifidus (the main axis of the dendrite, fig. 3) can be observed.

#### 4.4. Concommitance of species

After evaluation of concommitance according to the Jaccard formula the distinguished communities were ordered according to the type of habitat in which they occurred.

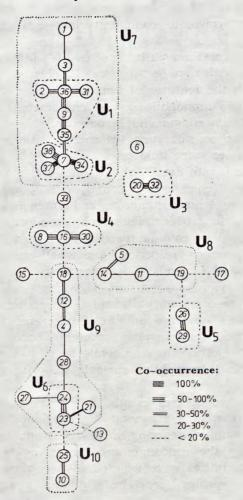


Fig. 4. Concommitance of species according to the Jaccard formula. Numbers of species as in Table I

At the concommitance level above 50%, 6 communities were isolated (fig. 4):

 $U_1$  — comprised 5 rheophile species: Rhyacophila pubescens, Lasiocephala basalis, Halesus digittatus, Hydropsyche pellucidula, and Silo pallipes. They occurred mainly in flows, except Silo pallipes which occurred also in springs.

 $U_2$  — comprised 4 species caught in the rheocrens of Wiercica — Tinodes rostocki, Odontocerum albicorne, Crunoecia irrorata and Lithax obscurus.

 $U_3$  — comprised two species caught in the pond near the spring. This community was not related to any of the communities of springs.

 $U_4$  — comprised three rheophile species occurring mainly in flows. It represented an intermediate community between rheocrens (U<sub>2</sub>) and limnocrens (U<sub>9</sub>).

 $U_s$  — comprised two limnophile species — Limnephilus sp. (type incisus) and Limnephilus sp. (larva nova II). This community was found in limnocrens with the features of fens.

 $U_{\ell}$  — comprised two limnophile species characteristic of vernal astatic pools — Limnephilum stigma and L. borealis.

After taking into consideration the concommitance level above  $20^{0/n}$ , 4 further communities were isolated:

 $U_7$  — comprised communities  $U_1$  and  $U_2$  and two other rheophiles. The gradient character of changes between  $U_1$  and  $U_2$  was evident.

 $U_8$  — comprised the 4 most numerous and common species Plectrocnemia conspersa, Drusus trifidus, Potamophylax nigricornis, and Chaetopterygini spp. juv. This community can be regarded as characteristic and typical of rheocrens, helocrens, and small shallow limnocrens of both the investigated Uplands. The community  $U_8$  differed distinctly from those of the Wiercica rheocrens (U<sub>2</sub>).

 $U_9$  — comprised the community  $U_6$  and 6 other species arranged in a continuum and was observed in the limnocrens. One arm of this continuum comprised the rheophile species (*Chaetopteryx* sp., *Drusus biguttatus*), and the other the limnophile species occurring also in the vernal astatic pools (*Limnephilus auricula*, *L. griseus*, *L. borealis*, and *L. stigma*).

 $U_{10}$  — comprised two species caught in the rheocrens — Apatania muliebris and Limnephilus bipunctatus. They can be regarded as the third type of community occurring in the rheocrens (besides  $U_2$  and  $U_8$ ).

When analysing the concommitance according to the Decamps formula two communities were isolated — a community characteristic for the Wiercica springs (see also  $U_2$ ) and a community of the commonest species typical of most springs in the investigated area (see also  $U_{\theta}$ ) (fig. 5).

#### 5. Discussion

In 17 springs in the Carpathian Mountains the occurrence of 40 species of caddisfly were determined (Szczesny 1986). In the Pieniny Mountains, near the springs, imagines of 12 species of caddisfly were

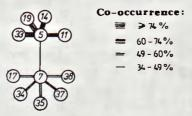


Fig. 5. Concommitance of species according to the Decamps formula. Numbers of species as in Table I

caught (Riedel 1978). Glapska (1986) caught 12 species of Trichoptera larvae in two headwater sections of rivers in the Holy Cross Mountains. In some springs in the Table Mountains Michejda (1954) observed the occurrence of larvae of 15 species. The presence of 15 species was also observed in more than a dozen springs in the Karkonosze Mountains (Czachorowski, in press). In the studied springs of the Kraków-Częstochowa and the Miechów Uplands 28 species of Trichoptera were caught (out of the total number of 38 taxa, 7 were caught beyond the springs, and three taxa were determined as belonging to a rank higher than species). Against the quoted data from other springs in Poland it seems that in the investigated springs a comparatively large number of Trichoptera species were found. However, in the present investigations a great number of springs (75) were examined, hence most probably many incidental species were caught. This assumption may also be supported by the fact that a distinct majority of the species caught was characterized by very low frequency (fig. 2). Another cause of increasing the polarization of the frequency structure may be the lack of stability of some springs, which was manifested in the fauna of water mites (Biesiadka et al. 1990).

In the springs of the River Sąspówka (a tributary of the Prądnik) Szczęsny (1968) noted the numerous occurrence of Drusus annulatus, D. biguttatus, and D. trifidus. Less numerous were Plectrocnemia conspersa, Potamophylax nigricornis, and Limnephilidae indet. In the present investigations Drusus annulatus was not observed, while D. biguttatus was caught in very small numbers. On the basis of data obtained so far it is not yet possible to establish unequivocally whether the above facts are the results of an impoverishment in the Trichoptera fauna in the Prądnik Valley (as well as in the other springs) or whether they result from the seasonal changes in settling the springs by the rheophile species originating from the epirhithrone.

The springs of the Wiercica may be regarded as those with the unchanged Trichoptera fauna. In the investigations of Riedel (1962) the same species as in the present study were listed. Both the protective zone of vegetation around the area of these sylvan springs and the springs themselves have preserved their original character, unaltered by man.

The hydrological types of spring were relatively poorly differentiated. The groups of stations differentiated on the basis of faunal similarity comprised springs belonging to different limnological types and those belonging to different catchment areas (fig. 3). Similar results were obtained in the investigations on water mites in the springs of the Kraków-Częstochowa and the Miechów Uplands (Biesiadka et al. 1990). This may be due to the small dimensions of the examined springs, their poor hydrological differentiation, insufficiently clear boundaries between the rheocrens, helocrens, and limnocrens and a possibly destructive effect of human activity (economic utilization of the protective zone of vegetation around the area of the springs and the springs themselves). Moreover, it seems that among caddisflies there are no crenobionts sensu stricto.

It would appear that the Trichoptera fauna of rheorens and helocrens is represented by impoverished fauna of the epirhitral, being at the same time a element initiating succession in the stream. This is confirmed by a comparison of the species composition of the caddisflies in the springs and streams of the Carpathian Mountains (Szczęsny 1986). The great number of caddisflies occurring in the springs of these mountains may be associated with the great number of species occurring in the Carpathian streams. On the other hand, the small number of Trichoptera in the springs of the Saspówka may be related with the relatively small number of species occurring in the Saspówka stream itself (Szczęsny 1968). The four most numerous and commonest species of the springs of the investigated Uplands (community  $U_{\theta_1}$  fig. 4) were found in the springs and in the upper sections of the Chrpathian streams (Szczesny 1986). The second community ( $U_2$ ) found in the rheocrens was distinctly associated with the communities of the streams  $(U_1, U_4)$ . Odontocerum albicorne, Crunoecia irrorata, and Lithax obscurus occurred in the headwater zone (crenon) and the upper zone of the stream (epirhitron) in the Carpathian Mountains, whereas Tinodes rostocki and Silo pallipes were elements of the communities of the middle and their lower sections (Szczesny 1986).

Some disturbances in this linear model of succession in a stream may be due to the fact that some springs are in direct contact not with the epirhithrone but with the hypo- and metarhithrone, and in the lowlands even with the potamone (Biesiadka 1979). This explains why in the springs elements flowing in from the communities of the lower sections of the stream can be found. In some springs in the Carpathian Mountains larvae of the genus *Rhyacophila* and *Hydropsyche* fulvipes were found (Szczęsny 1986). On the basis of the model of Illies (1955) concerning the zonal division of flows in which the shortening of epirhithrone (and the whole rhithrone) depending on the altitude and latitude is taken into consideration, it may be assumed that in the springs in the uplands and lowlands will be found species of Trichoptera which have been disloged from the shtortening and disappearing apirhithrone and the rhithrone as a whole.

The limnocren community  $U_9$  is very interesting. It is partly associated with rheophile species and at the same time contains many species of the vernal astatic waters (*Limnephilus griseus*, *L. borealis*, *L. stigma*, and *Limnephilus auricula*). In his investigations on the water mites Biesiadka (1977) suggested that the postglacial fauna of these mites was common for astatic waters and springs. As the climate became warmer and in the course of succession from this common group these developed species specific for the springs (crenobionts) and those characteristic of vernal waters. The Trichoptera species found in the limnocrens and typical of the vernal astatic pools (C z ac h o r o w s k i, unpubl. data) may be possibly also regarded as a relict of the postglacial fauna. The question remains open why among the caddisflies typical crenobionts did not develop, and why, contrary to the water mites, no divegence of these species took place.

The third group of crenophiles occurring in the studied springs were species from eutrophic waters and fens (community  $U_5$ , fig. 4) for which the springs are marginal habitats. These limnophile species occurred only in atypical springs resembling fens.

#### 6. Polish summary

# Chruściki (Trichoptera) źródeł Wyżyny Krakowsko-Częstochowskiej i Wyżyny Miechowskiej (Polska)

Badania prowadzono w sierpniu 1985, maju i październiku 1987 w 43 źródłach Wyżyny Krakowsko-Częstochowskiej i 32 źródłach Wyżyny Miechowskiej (ryc. 1). Pobierano także próby z cieków i stawów będących w bezpośrednim hydrologicznym kontakcie z badanymi źródłami. Łącznie zebrano w 66 źródłach 1436 larw należących do 38 taksonów (tabela I).

Zbadano strukturę frekwencji (ryc. 2). Analizowano skład gatunkowy w wyróżnionych hydrologicznych typach źródeł: reokrenach, heloreokrenach, limnokrenach małych i limnokrenach dużych. Zbadano podobieństwa faunistyczne w oparciu o faunę chruścików pomiędzy wszystkimi źródłami (ryc. 3), a wyodrębnionym grupom źródeł przypisano występujące tam gatunki Trichoptera. Metodą Jaccarda i metodą Decampsa wyliczono współwystępowanie pomiędzy gatunkami (ryc. 4, 5). Wyodrębnionym zgrupowaniom przyporządkowano siedliska, w których występowały.

Stwierdzono, że hydrologiczne typy źródeł żle się wyodrębniły. W wydzielonych

grupach stanowisk znalazły się źródła o różnym typie limnologicznym i pochodzące z różnych zlewni (ryc. 3).

Wśród chruścików nie ma zapewne typowych krenobiontów. Wśród krenofili wyróżniono trzy typy zgrupowań: reofilne krenofile pochodzące z rhithronu (zgrupowania U<sub>2</sub>, U<sub>8</sub> i U<sub>10</sub>), limnofilne krenofile z astatycznych zbiorników wiosennych (zgrupowanie U<sub>8</sub> i częściowo U<sub>8</sub>) oraz limnofilne krenofile pochodzące z torfowisk niskich lub stojących wód eutroficznych (np. zgrupowanie U<sub>5</sub>).

Występowanie w limnokrenach gatunków wód wiosennych (Limnephilus stigma, L. griseus, L. borealis i Limnephilus auricula) można uznać za relikt fauny postglacjalnej.

## 7. References

- Biesiadka E., Hydracarina. In: Wróblewski A. (Ed.): Bottom fauna of the heated Konin lakes. Monogr. Fauny Polski, 7, 281-350.
- Biesiadka E., 1979. Wodopójki (Hydracarina) Pienin Water mites (Hydracarina) of the Pieniny Mountains. Fragm. faun., 26, 97—173.
- Biesiadka E., M. Cichocka, B. Warzecha, 1990. Water mites (Hydracarina) of the springs in the Kraków-Częstochowa and Miechów Upland. Acta Hydrobiol., 32, 171–186.
- Czachorowski S., 1986. Wstępne badania makrobentosu cennych przyrodniczo źródeł Wyżyny Miechowskiej [Preliminary investigations of the macrobenthos of valuable springs in the Miechów Upland]. Spektrum, 2, 125-133.
- Czachorowski S. (in press). Chruściki (Trichoptera) Karkonoszy: przyczynek do znajomości ekologicznego rozmieszczenia larw [Caddis, files (Trichoptera) of the Karkonosze Mountains: a contribution to knowledge of the ecological distribution of the larvae]. Fragm. faun.,
- Demel K., 1922. Fauna zimowa w źródłach Wigierskich [Winter fauna in the sources of the Wigry]. Prace Stacji Hydrob. na Wigrach, 1, 2, 1-26.
- Drzał M., I. Dynowska, 1982. Cenne przyrodnicze źródła na Wyżynie Miechowskiej [Valuable springs in the Miechów Upland]. Stud. Ośr. Dok. Fizjogr., 10, 321–359.
- Dynowska I., 1979. Charakterystyka źródeł Wyżyny Krakowsko-Wieluńskiej [Characteristics of springs in the Kraków-Wieluń Upland]. Stud. Ośr. Dok. Fizjogr., 7, 391-421.
- Dynowska I., 1983. Źródła Wyżyny Krakowsko Wieluńskiej i Wyżyny Miechowskiej [Springs in the Kraków-Wieluń and the Miechów Uplands]. Stud. Ośr. Dok. Fizjogr., 11, 7–234.
- Glapska G., 1986. Chruściki (Trichoptera) rzek lessowego obrzeża Gór Świętokrzyskich – Caddic flies (Trichoptera) of the rivers of the loessing rim of Holy Cross Mountains (Swiętokrzyskie Mountains). Fragm. faun., 30, 25–33.
- Illies J., 1955. Der biologische Aspect der limnologischen Flieswassertypisierung. Arch. Hydrobiol., Suppl. 22, 337-346.
- Michejda J., 1954. Analiza stosunków ekologicznych źródeł i potoków Gór Slołowych [Analysis of ecological relations in springs and stream in the Stołowe Mountains]. Prace Kom. mat.-przyr. PTPN, B, 6, 1-110.
- Riedel W., 1966. Chruściki (Trichoptera) potoków Bieszczad Caddis flies (Trichoptera) of the streams of the Bieszczady Mts. Fragm. faun., 13, 51-112.
- R i e d e l W., 1972. Materiały do znajomości rozmieszczenia chruścików (Trichoptera)
   w Polsce, 2 Materialien zur Kenntnis der Verbreitung der Köcherfliegen (Trichoptera) in Polen. 2. Fragm. Faun., 18, 245-256.

- Riedel W., 1978. Chruściki (Trichoptera) Pienin Die Köcherfliegen (Trichoptera) der Pieninen. Fragm. faun., 22, 247-264.
- Szczęsny B., 1968. Fauna denna potoku Sąspówka na terenie Ojcowskiego Parku Narodowego — Bottom fauna of the Sąspówka stream in the National Park of Ojców. Ochr. Przyr., 33, 215-235.
- Szczęsny B., 1986, Caddis flies (Trichoptera) of running waters in the Polish North Carpathians. Acta zool. crac., 29, 501-586.
- Tomaszewski C., 1972. Fauna Niebieskich Źródeł Chruściki [Fauna of the Niebieskie Springs – Caddisflies]. Zesz. Nauk. Uniw. Łódzk., ser. 2, 46, 59-63.