Acta Theriologica 40 (2): 139–143, 1995. PL ISSN 0001–7051

Robertsonian chromosomal variation in subalpine voles Microtus (Terricola), (Rodentia, Arvicolidae) from Greece

Eva B. GIAGIA-ATHANASOPOULOU, Basil P. CHONDROPOULOS and Stella E. FRAGUEDAKIS-TSOLIS

Giagia-Athanasopoulou E. B., Chondropoulos B. P. and Fraguedakis-Tsolis S. E. 1995. Robertsonian chromosomal variation in subalpine voles *Microtus (Terricola)*, (*Rodentia*, *Arvicolidae*) from Greece. Acta Theriologica 40: 139–143.

Sixteen specimen of *Microtus* (*Terricola*) collected in subalpine meadows of the Pindos and Iti mountains were karyotyped. All 11 animals from the Pindos mountain had the same karyotype with 2n = 42, NF = 42. The individuals collected on Iti mountain had a karyotype with 2n = 40, NF = 42 characterized by a large pair of metacentric chromosomes. The two karyotypes were closely related and one might have derived from the other by a Robertsonian centric fusion/fission. In both karyotypes the X and Y chromosomes were large acrocentrics. The karyotypes of the voles studied were more similar to that described for M. (T.) thomasi than to the other species of *Terricola* known in Greece.

Department of Biology, Section of Animal Biology, University of Patras, 26 500 Patras, Greece

Key words: Microtus (Terricola) thomasi, chromosomal variation, Robersonian fusion

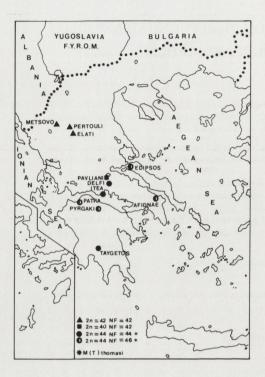
Introduction

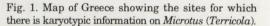
Very little is known about the systematics of the voles of genus *Microtus* (subgenus *Terricola*), formerly known as *Pitymys*, in Greece. Three species have been described from northern and central parts of the country: M. (T.) thomasi Barrett-Hamilton, 1903, M. (T.) subterraneus (de Sélys-Longchamp, 1836) and M. (T.) felteni Malec and Storch, 1963 on the basis of morphological characteristics (Ondrias 1966, Niethammer 1982, 1986, Vohralik and Sofianidou 1986, Sofianidou and Vohralik 1991). However, the systematic surveys have not been extensive and may lack precision.

Since it is generally accepted that karyological studies contribute to the solution of taxonomic problems, an effort was undertaken to clarify the various taxa of voles in Greece as well as the inter- and intrapopulation relationships by means of karyological analysis.

The voles of subgenus *Terricola* have long been known to have variable karyotypes (Král and Zima 1978) with pericentric inversions and Robertsonian translocations as the most frequent rearrangements (Kratochvíl and Král 1974,

Lyapunova *et al.* 1988). Previous studies have shown that there are two chromosomal races of M. (T.) *thomasi* in southern Greece which differ by a pericentric inversion (2n = 44, NF = 44 and 46) (Giagia and Ondrias 1973, Giagia 1985, E. B. Giagia, unpubl.) (Fig. 1). Laboratory hybrids between these races are fertile (E. B. Giagia and C. V. Stamatopoulos, unpubl.). In the present work we describe the karyotypes of some subalpine voles from northwestern and central Greece.





Material and methods

Sixteen specimens of *Microtus (Terricola) thomasi* were collected in four localities within the Pindos and Iti mountains (Fig. 1). All the individuals were collected in subalpine meadows. Direct chromosome preparations were made from bone marrow (Hsu 1969), and the G-band method of Seabright (1971) was used to stain the chromosomes. The specimens studied were deposited in the collections of Zoological Museum of Patras University.

Results

All the individuals collected in the Pindos mountains (Table 1) had the same karyotype with 2n = 42, NF = 42 (Fig. 2). The individuals collected near Pavliani (Iti mountain) had a karyotype with 2n = 40, NF = 42, characterized by a large pair of metacentric chromosomes (Fig. 3). From comparison of the G-band patterns

Sampling locality	Altitude	Number of individuals			Chromosome number	
		Males	Females	Total	2n	NF
Metsovo, Pindos Mts	1200 m	4	4	8	42	42
Pertouli, Pindos Mts	1100 m	1	-	1	42	42
Elati, Pindos Mts	1000 m	1	1	2	42	42
Pavliani, Iti Mt.	1250 m	4	1	5	40	42

Table 1. Details of the animals studied.

of these two karyotypes it is clear that chromosomes 5 and 8 occur as acrocentrics in the 2n = 42 form and combined together as a metacentric in the 2n = 40 form.

In female individuals of both karyotypes two pairs of similarly-sized acrocentric chromosomes were observed (Fig. 2). However, in males only three large acrocentric chromosomes were present. The largest acrocentric pair in females (present in one copy in males) is presumably the X chromosome, while the smaller pair is autosome number 1.

Traditionally the Y chromosome is thought to be the smallest acrocentric in most species of *Terricola* (Král and Zima 1978). However, in nearly all male metaphases examined in this study, a single large acrocentric was observed. This chromosome, which was almost totally heterochromatic and missing from female metaphases, is presumed to be the Y chromosome.

Discussion

The subalpine voles of the genus *Microtus* (subgenus *Terricola*) from the Pindos and Iti Mts have similar karyotypes with 2n = 42, NF = 42 and 2n = 40, NF = 42 respectively. One karyotype has presumably arisen from the other by a Robertsonian centric fusion/fission event. The karyotypes of the specimens studied are more closely related to *M*. (*T*.) thomasi with 2n = 44, NF = 44, 46 (Giagia 1985) than to *M*. (*T*.) subterraneus with 2n = 54, 52, NF = 60 (Kratochvíl and Král 1974) or to *M*. (*T*.) felteni with 2n = 54, NF = 56 (Petrov et al. 1976) which are the three species of the subgenus *Terricola* that have been described in Greece (Niethammer 1982).

A comparison of our karyotypes with those given by Zima (1984) for M. (T.) subterraneus reveal similar G-banding patterns for most autosome pairs. However, it should be noted that such similarities are very common among the karyotypes of arvicolids (Nadler *et al.* 1976, Gamperl 1982).

A subalpine vole species from Caucasia, Transcaucasia and Asia Minor, the M. (*T*.) daghestanicus Shidlovskii, 1919 is characterised by a stable NF = 58 and various chromosome numbers 2n = 54, 52, 46, 42, 40 and 38, due to Robertsonian translocations (Lyapunova *et al.* 1988). Although the diploid chromosome numbers described in the present paper are the same as some of those of M. (*T*.) daghe-

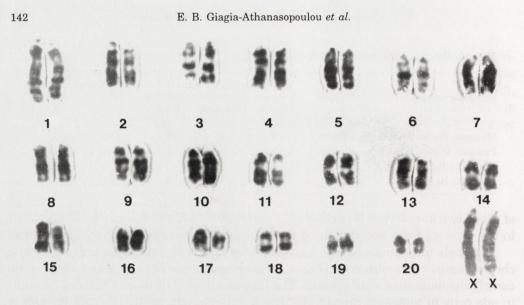


Fig. 2. G-band karyotype of a female Microtus (Terricola) from Elati (Pindos Mts).

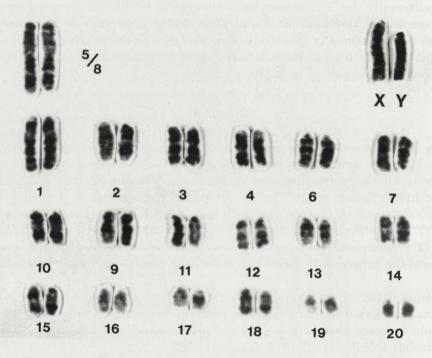


Fig. 3. G-band karyotype of a male Microtus (Terricola) from Pavliani (Iti Mt.).

stanicus (2n = 42, 40) it is unlikely that the animals we studied belong to this taxon because M. (T.) daghestanicus have NF = 58, while we found NF = 42.

Further G-banding chromosomal studies in conjunction with morphological investigations are necessary to clarify the taxonomy of the subgenus *Terricola* in Greece.

Acknowledgements: We are grateful to Dr J. B. Searle for comments on the manuscript.

References

- Gamperl R. 1982. Die Chromosomen von Microtus arvalis (Rodentia, Microtinae). Zeitschrift für Säugetierkunde 47: 356-363.
- Giagia E. B. 1985. Karyotypes of "44-chromosomes" Pitymys species (Rodentia, Mammalia) and their distribution in southern Greece. Säugetierkundliche Mitteilungen 32: 169–173.
- Giagia E. B. and Ondrias J. C. 1973. Karyological analysis of the vole Pitymys atticus (Rodientia, Mammalia) from Greece. Biologia Gallo-Hellenica 4(2): 205-212.
- Hsu T. C. 1969. Direct bone marrow preparations for karyotyping. Mammalian Chromosomes Newsletter 10: 99-101.
- Král B. and Zima J. 1978. Chromosomal polymorphism in Pitymys subterraneus (Microtidae, Rodentia). Folia Zoologica, Brno 27: 13-24.
- Kratochvíl J. and Král B. Karyotypes and relationship of Palearctic "54-chromosome" Pitymys species (Microtidae, Rodentia). Zoologicheske Listy 23: 289–301.
- Lyapunova E. A., Akhverdyan M. R. and Vorontsov N. N. 1988. Robertsonian fan of chromosome variability in subalpine voles of Caucasia (*Pitymys*), (*Microtinae*, *Rodentia*). Doklady Akademii Nauk SSSR 298 (2): 480-483.
- Nadler C. F., Rausch V. R., Lyapunova E. A., Hoffman R. S. and Vorontsov N. N. 1976. Chromosomal banding patterns of the Holarctic rodents *Clethrionomys glareolus* and *Microtus oeconomus*. Zeitschrift für Säugetierkunde 41: 137-146.
- Niethammer J. 1982. Microtus felteni (Malec und Storch, 1963). [In: Handbuch der Säugetiere Europas, Band 2/1, Nagetiere II. J. Niethammer and F. Krapp, eds]. Akademische Verlagsgesellschaft, Wiesbaden: 438-441.
- Niethammer J. 1986. Über griechische Nager im Museum A. Koenig in Bonner Annalen naturhistorischen Museums Wien 88-89 B: 245-256.
- Ondrias J. C. 1966. The taxonomy and geographical distribution of the rodents of Greece. Säugetierkundliche Mitteilungen 14 (Sonderheft): 1-136.
- Petrov B., Zivkovic S. and Rimsa D. 1976. Über die Arteigenständigkeit der Kleinwühlmaus *Pitymys* felteni (Mammalia, Rodentia). Senckenbergiana biologica 57: 1–10.
- Seabright M. 1971. A rapid banding technique for human chromosomes. Lancet, II: 971-972.
- Sofianidou T. S. and Vohralik V. 1991. Notes on the distribution of small mammals (*Insectivora*, *Rodentia*) in Epeirus Greece. Bonner Zoologische Beiträge 42(2): 125–135.
- Vohralik V. and Sofianidou T. 1987. Small mammals (*Insectivora*, *Rodentia*) of Macedonia, Greece. Acta Universitatis Carolinae Biologica 1985: 319-354.
- Zima J. 1984. A chromosomal banding study of Pitymys subterraneus (Arvicolidae, Rodentia). Folia Zoologica 33: 223-228.

Received 8 August 1994, accepted 20 March 1995.