POLISH JOURNAL OF ECOLOGY (Pol. J. Ecol.)463243-2601
---

# Izabella OLEJNICZAK

Department of Soil Ecology, Institute of Ecology Polish Academy of Sciences Dziekanów Leśny near Warsaw 05-092 Łomianki, Poland

# THE CARABID COMMUNITIES OF NATURAL AND DRAINED

# PEATLANDS IN THE BIEBRZA VALLEY, NE POLAND

ABSTRACT: Comparisons between the carabid communities of natural and drained fens in the Biebrza Valley (NE Poland) were made on the basis of trapped material. Fen drainage appears to result in a restructuring of species composition as there is only a limited (20–40%) similarity between the communities in natural and drained areas. The lowest species diversity was noted for a drained meadow on alder peat. Agonum moestum was dominant on natural fens, and in the one not cultivated and periodically flooded site on drained fens and Carabus granulatus or Pterostichus nigrita on drained ones. Trophic structure also differed, with hemizoophages of the genera Amara and Harpalus associated with agrocoenoses being present on drained fens but absent from natural ones. Chlaenius costulatus, a species now rare in Poland, is typical of peatlands, but was not present on drained sites. The number of sites accesible for it have declined as a result of wetland drainage.

KEY WORDS: Carabidae, peatlands, drainage, community structure, seasonal dynamics.

# 1. INTRODUCTION

The basin of the Biebrza river, in north-east Poland, has extensive peatland areas of unique value to Europe's natural heritage and partly included within the Biebrzański National Park established in

since the 16th century, when trees and hay were taken and islets originally covered with forest (now with sand only) were brought under cultivation (Czerwiński 1983). Only about a century ago did reclamation of an extensive area of peatland fen become possible. The drainage carried out led to degradation of much of the area, with the vegetation cover being changed irreversibly (Pałczyński 1972), the range of river

1993. There are also many rare species of plants and animals (Dyrcz 1972; Pałczyński *et al.* 1975; Rąkowski 1983), but besides its undoubted natural value, the area is also of great economic significance. The land has been utilized

[243]

floodplains confined and moorshing of peat occurring as a result of the lowering of the water table. The latter process is characterized by a decline in organic matter content which effectively causes peat to "disappear" as intensive mineralization progresses. The action is especially rapid in the first years after drainage (Marek 1965; Walczyna 1973); but the overall process can be slower or faster, depending on humidity conditions, the type of peat and the way in which it is utilized, as well as on the activity of soil organisms (Andrzejewska et al. 1983; Andrzejewska 1985; Kajak 1985; Kajak et al. 1985; Makulec and Chmielewski 1994; Pętal 1994; Wasilewska 1994).

Being mostly predatory, carabid beetles play an indirect role in the processes by which organic matter is mineralized and humified by way of their impact on saprophagous organisms and hence on the breakdown of organic matter and its transfer down the soil profile (Grüm 1973, 1976; Richards 1979; Benet and Fonseca 1980). It is thus of value characterize the communities of to carabids in peatlands from the point of view of their dominance and trophic structure and species diversity, as well as to define the changes they undergo as a result of the drainage of different types of peat and the passage of time.

## 2. STUDY AREA, METHODS AND MATERIALS

The Biebrza Wetlands, were formed in the course of the Central Poland Glaciation. At the time of the Baltic Glaciation, this was a proglacial river valley in which the processes of peat forming began to develop as soon as the ice retreated. Today, the Basin is an extensive depression divided into the Upper (Northern), Middle and Lower (Southern) Biebrza Basins, as well as the Wizna Fen. The area is relatively well-known from the environmental point of view (peat

types and vegetation), especially in the Lower Biebrza and Wizna Fen (Marek 1965; Oświt 1965; Okruszko 1977; Liwski et al. 1984; Pałczyński 1972; Pałczyński and Stepa 1992).

The research described was done on natural fens in the Lower Biebrza Basin and in drained fens in the Wizna Fen (Fig. 1). The choice of the exact sites made reference to the type of peat, prevailing water relations and vegetation (Table 1).

### 2.1. NATURAL FENS

The characteristic feature here is the zonal distribution of plant communities that results from the extent of floods (Marek 1965; Oświt 1965). The several vegetation zones developed across the river valley:

munis); sweet flag (Acorus calamus), swamp horsetail (Equisetum limosum), great reedmace (Typha latifolia) and lesser reedmace (T. angustifolia); zone II, also of immersed vegetation consisting of wet tall-sedge swamp (Magnocaricetea). More than 90% of the area are covered by stiff sedge (Caricetum strictae). Also present are Carex gracilis

zone I, closest to the river and characterized by immersed swamp vegetation with species like reed (Phragmites com-

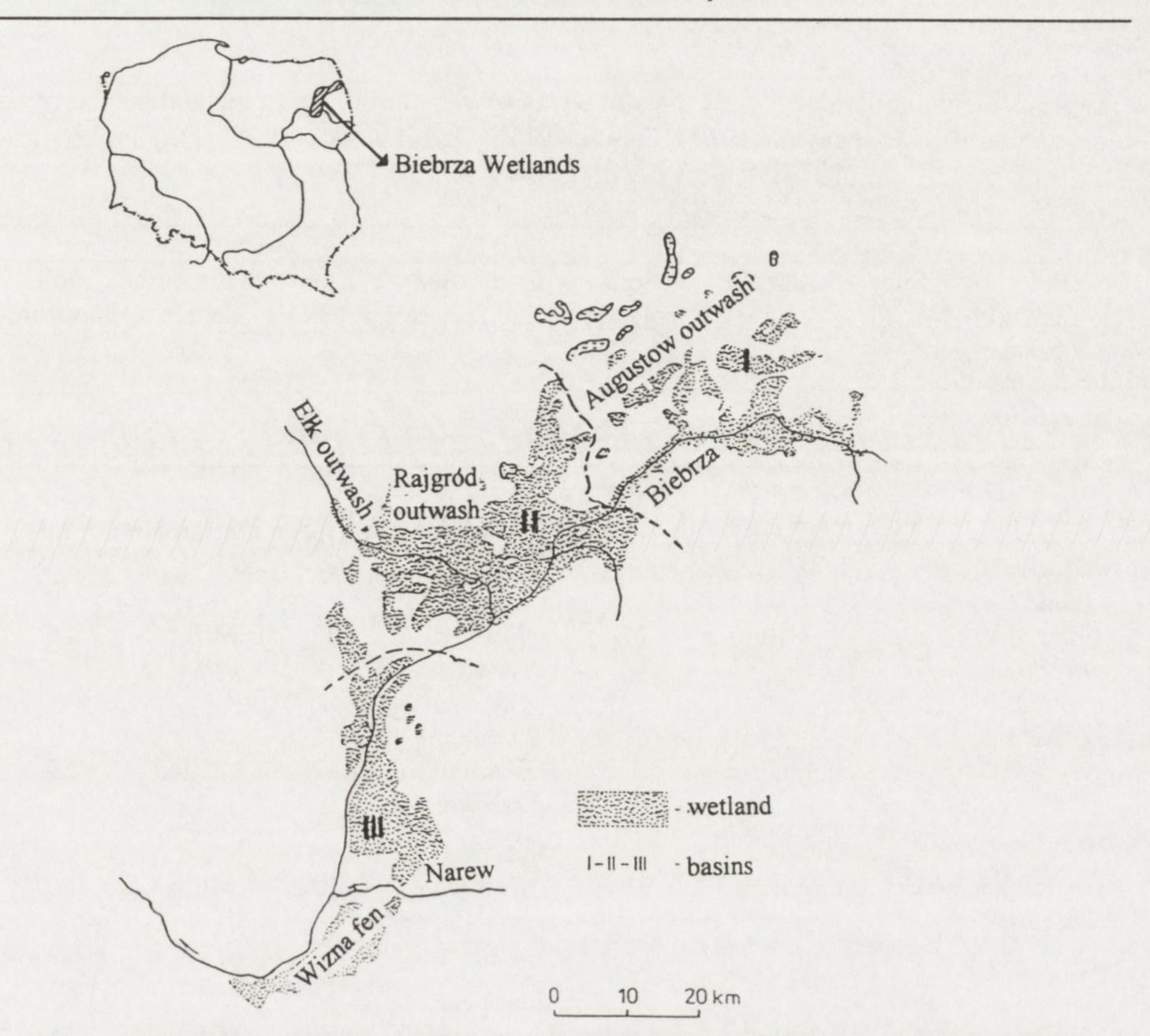


Fig. 1. Location of fens in the Biebrza Valley I – Upper (Northern) Basin, II – Middle Basin, III – Lower (Southern) Basin and Wizna Fen, after Okruszko (1990)

and lesser pond sedge *C. acutiformis*. The zone has a characteristic tussock structure. Bordering onto it directly are sedge moss communities of the class Scheuchzerio Caricetea, which form vegetation zones III and IV and are characterized by the presence of emersed species (Table 1);

zone III, also of tussock vegetation, has the sedge-moss association (*Caricetum paradoxae*), with other dominant species being slender sedge C. lasiocarpa, C. fusca and common cotton-grass (Eriophorum angustifolium);

zone IV, an association of lesser tus-

acterized by thickets of black alder Alnus glutinosa.

The research embraced zones II to V, namely the associations of stiff sedge (Cs), Caricetum paradoxae (Cp), lesser tussock sedge (Cd) and alder (Ce) (Table 1). The first two associatons are on sedge peat, while the association with lesser tussock sedge is on moss peat and the alder carr on alder swamp peat. In relation to the degree of marshiness, Okruszko (1977) and Liwski et al. (1984) divided these soils into three groups: slightly-marshy (Pt I), mediummarshy (Pt II) and strongly-marshy (Pt III) (Table 1). These soils have a markedly acid reaction, with pH values between 4.7 and 5.2 (Pałczyński 1972). Water covers the study areas in spring. It falls gradually, fastest in the alder carr. The association with lesser tus-

sock sedge (*Caricetum diandre*) with a developed and species-rich mossy layer of mosses associated with permanent high water level;

zone V, furthest from the river, which is the alder swamp association (*Carici elongatae Alnetum boreale*) charTable 1. Characteristics of study sites in terms of vegetation, peat type and period of utilization, after: Marek (1965), Oświt (1965), Pałczyński (1972), Okruszko (1977), Liwski et al. (1984), Kajak (1985)

	Natur	al fens		Drained fens							
Plant community (zonal arrangement in relation to river)	Site symbol	Swamping degree	Soil moisture	Dominated plant species	Site symbol	Moorshing degree	Soil moisture	Years after drainage			
Caricetum strictae (zone II)	Cs	PtIIbb*	75	Sedge peat Caricetum gracilis	MF	MtIIcb*	74	No data			
(zone II) Caricetum paradoxae (zone III)	Ср	PtIIbb	75	Festuca rubra, Dactylis glomerata	M2	MtIbb	65	1–2			
				Deschampsia caesoitosa	M100	MtIIIcc	59	>100			

Caricetum diandrae (zone IV)	Cd	PtIcc	81	Moss peat Festuca rubra, Carex rostrata	M20A	MtIaa	80	15–20
Alder – Carici elongatae Alnetum boreale (zone V)	Ce	PtIIIab	No data	Alder peat Festuca rubra alder	M20C A20C	MtIIcc	55	15–20

\*Pt – natural peats, Mt – moorshed peats; Roman numerals denote degree of marshiness on a 3-point scale; letters a, b and c denote degree of decomposition of peat from the lowest to the highest, at a depth of 30-80 cm – first letter, at a depth of 80-130 cm – second letter (Liwski *et al.* 1984).

sock sedge is basically marshy throughout the year. At the time the research was carried out the extent of floodwaters was as follows: the association of stiff sedge (Cs) had water between tussocks until the end of June, while water retreated from the association with *Carex paradoxa* (Cp) about two weeks earlier. A high level of The research on the natural fens was carried out in 1982. Carabids were trapped continuously between May and November, with traps being emptied every week. There were 10 traps ( $\emptyset$  – 7 cm, 10 cm deep) per site (plant association). In tussock associations (*Caricetum strictae* and *Caricetum paradoxae* the traps were placed alternately on tussocks and between them. A total of 850 samples were collected.

water was maintained in the alder carr site until May.

The fragments of the study areas with sedge associations nearest to the embankment were utilized, being mown in late June and early July.

The natural fens acted as a control in relation to the drained fens described below.

### 2.2. DRAINED FENS

The study included two groups of drained fens used as mown meadows and dominated by sedges and grasses (Table 1). The first group comprised meadows on peaty soils of sedge origin, differing in the length of time after drainage 2–100 years (Table 1). The meadows sites were chosen in such a way as to permit the tracing of likely changes over time in the structure of the carabid communities of drained fens.

Mean seasonal moisture on the meadows ranged between 58 and 75% by weight (Table 1). The meadow with *Caricetum gracile* – that nearest the river - was flooded from time to time. Only this site was not cultivated, but mown. The soils were moderately acidic, with pH values of between 5.1 and 6.7 (Kajak *et al.* 1985). The second study site consisted of drained fens used as meadows and located on peats of different origin (i.e. sedge, moss and alder- swamp peats), but all drained at the same time (Kajak et al. 1985), as well as swampy alder woodland. The meadows and woodland were selected with a view to deducing likely changes in the carabid communities of

drained fens in relation to the type of peat.

The mean soil moisture ranged between 61 and 81% by weight. Values were lowest in the soil developed from alder peat and highest in those developed from moss peat (Table 1). The pH values were of 5.9 - 6.0 (K a j a k *et al.* 1985). O k r u s z k o (1977) and L i w s k i *et al.* (1984) divided peaty soils in relation to the degree of moorshing as weakly-moorshed (Mt I), moderately-moorshed (Mt II) and strongly-moorshed (Mt III). They also distinguished degrees of decomposition of peat from weak (a) to strong (c),

with an intermediate level (b) (Table 1). The most moorshed soils were those of alder-swamp origin (Table 1).

Samples on the drained fens were taken in the years 1978–1979. In the former year, 20 traps ( $\emptyset$  – 7cm, 10cm deep) were set at each site and in the latter 10. The traps were placed once or twice a month for two days, in the period between the end of April and November. Totals of 270 and 780 samples were collected in 1978 and 1979 respectively.

## 2.3 METHODS OF ANALYSIS OF THE MATERIAL

The species similarity index of Marczewski and Steinhaus (1959), the Shannon and Weaver (1963) diversity index H' and Pielou's J index of evenness (1966) were analysed.

The similarrity index was calculated

the community B, w – the number of individuals of common species for the communities A and B. Used in the calculation of the index of similarity were the numbers of individuals of different species

# using the following formula:

$$s = \frac{w}{a+b-w}$$

where  $a_{c}$  - the number of individuals of given species in the community A, b – the number of individuals of given species in

over the whole research period. The following scale was adopted in describing the similarity of communities: over 70% – very great similarity 50.01–70.00% – great similarity 40.01–50.00% – moderate similarity 20.00–40.00% – slight similarity

The diversity index was calculated using the following formula:

$$F = \sum_{i=1}^{S} p_i \ln p_i$$

where S - is the number of species,  $p_i =$ ni/n, ni - is the numerical abundance of different species in the year of study and n – is the total number of individuals caught in that year.

The index of evenness was calculated by reference to the abundance of the different species in each year of study, in accordance with the formula

 $J = H'/\ln S$ 

The relative abundance of carabids was estimated by reference to the incidence of captures, i.e. the number of individuals trapped per trap per day (24 hours). The significance of differences between mean capture rates at the different study sites and in successive years were assessed using Wilcoxon's nonparametric test (Siegel 1956). In turn, the test from Hutchenson (1970) was applied to determine the significance of differences between coefficients of diversity.

To describe the environmental requirements of carabids, groups of species were distinguished by reference to: humidity preferences (hygrophilic, mesophilic and xerophilic); development type (applying the classic division of Larsson (1939) – as spring or autumnal; feeding strategy - zoophagous or hemizoophagous; flying ability - macropterous (able to fly), dimorphic (periodically capable of flight) or brachypterous (flightless). Species were also classed as large or small (longer or shorter than 13 mm).

where S – is the number of species in a given community and H the value of the diversity index for the given community.

The following scale was applied in describing dominance structure: over 30.00 % dominant

30.00-10.01 % sub-dominant 10.00-5.01 % recedent

below 5.00 % accessory

# 3. RESULTS

### 3.1. COMMUNITIES OF CARABIDS ON NATURAL FENS

The highest capture rate was recorded from natural alder carr (Table 2). This rate differed statistically from those noted in the other plant associations, with the exception of the association of lesser tussock sedge adjacent to the carr community (p > 0.05). The lowest, significantly different, rates of capture of beetles were noted in Caricetum strictae (Cs) and Caricetum paradoxae (Cp), i.e. in the flooded zone (p < 0.05). The population dynamics of Carabi-

dae were characterized by spring and

summer peaks in abundance (Fig. 2). The spring peak came earliest (in early June) in alder carr, with the shifts in the sedge associations where a high water level remained longest were to the end of June, or even into July in the case of the association with stiff sedge (Fig. 2). In associations of tussock vegetation, the capture rates on and between tussocks did not differ significantly (p > 0.05), in spite of an observed intensification of activity between tussocks in summer (July) (Fig. 3).

Table 2. Mean capture rates of carabids (number of individuals captured per trap-day in period May-October) on natural fens (for whole community as well as in traps on or between tusssocks) and drained fens (site description in Table 1)

			1982						
Site	1978	1979	total community	tussocks	between tussocks				
natural fens									
Cs	-	-	0.12 <u>+</u> 0.12	0.11+0.19	0.15 <u>+</u> 0.15				
Ср	-	-	0.07+0.08	0.05+0.06	0.10+0.10				
Cd		-	0.29+0.39	-	-				
Ce	-	-	0.57 <u>+</u> 0.39	-	-				
drained fens									
MF	-	0.36+0.70	-	-	-				
M2	0.04+0.07	0.36+0.48	-	-	-				
M20B	0.10+0.14	0.24+0.31	-	-	-				
M100	0.12+0.15	0.04+0.06	-	-	-				
M20A	0.03+0.03	0.09 <u>+</u> 0.10	-		-				
M20C	0.19+0.23	0.94+0.93	-	-	-				
A20C	0.15+0.21	0.39+0.61	_	_	-				

The greatest number of carabid species (21) was recorded from alder carr. Numbers of species were lower (in the range 15 to 17) in the sedge associations (Appendix 1). The numbers of species increased successively with distance of an association from the river. 11 species were common to all the natural plant associations (Appendix 1), with A. moestum among them being the absolute dominant in all. Individuals of this species accounted for 44% of all beetles caught, while the remaining species were in the main accessory or recedent in most of the associations, achieving dominance in only a few cases (Appendix 1).

fens, and the number of sites has declined as ever more drainage work has been carried out (Karpiński and Makólski 1954; Burakowski et al. 1974).

The natural fens studied showed great similarity in their communities of carabid species (Fig. 4). Most similar (with indices over 70%) were the faunas of Caricetum paradoxae (Cp) and Caricetum strictae (Cs) and Caricetum paradoxae and Caricetum diandrae (Cp). The carabid communities in the emersed zone (Caricetum diandrae association) were more similar to those of alder carr than that from the flooded zone (Caricetum strictae) (Fig. 4). Groupings from adjacent fens are thus more similar to one another than those that are separated in space.

As a species now rare in Poland, Chlaenius costulatus was an important find in the lesser tussock sedge association. This species is typical of natural

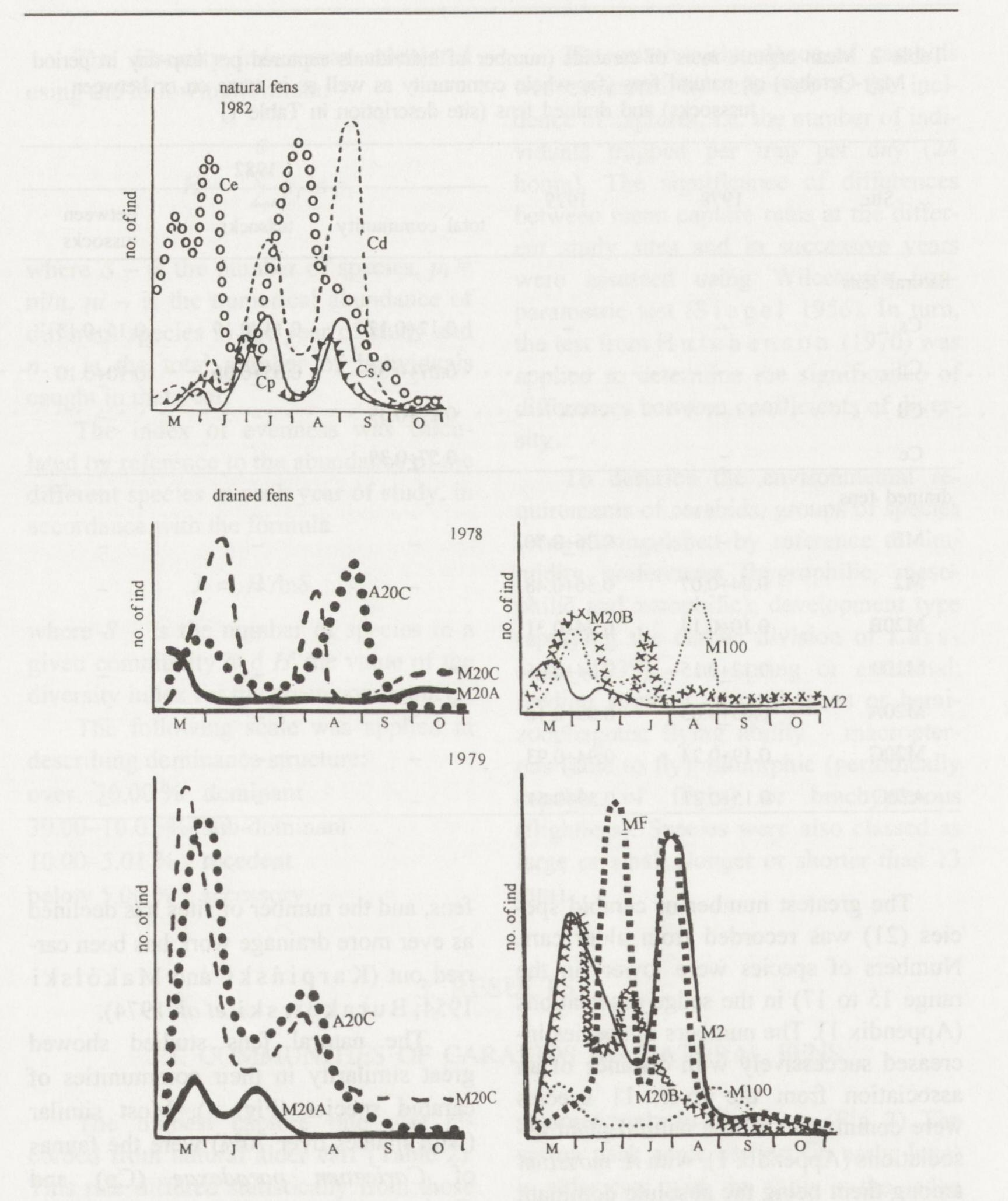
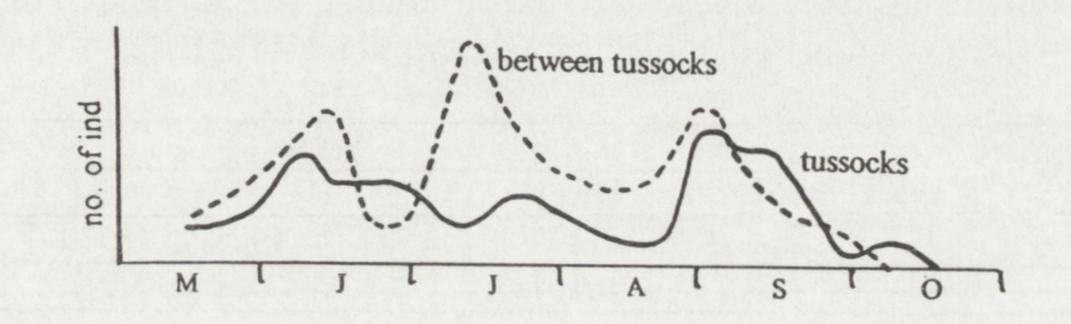


Fig. 2. Peaks in captures of carabids (number of individuals per trap) on different sites of natural fens (Cs, Cp, Cd., Ce) and on different sites of drained fens (MF, M2, M20B, M100, M20A, M20C, A20C (period May-October, site description see Table 1)

The species diversities of the sedgeland associations (Cs, Cp and Cd) were significantly lower than that in alder carr (Ce) (Table 3), but did not differ significantly from one another (Table 3). Values for the coefficient of evenness showed similar trends to those for species diversity, i.e. showed highest species evenness for the carabid community of alder carr (Table 3). The dominance structures of the carabid communities on the natural fens studied were characterized by the large proportion of accessory and recedent speCaricetum paradoxae



Caricetum strictae

between tussocks tussocks

no. of ind

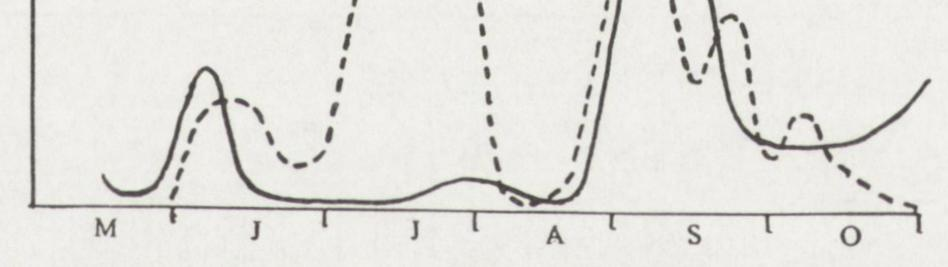
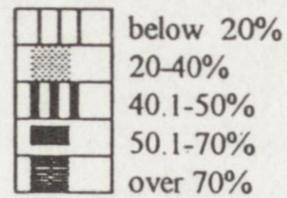


Fig. 3. Peaks in captures of carabids (number of individuals per trap) on and between hummocks of the *Caricetum strictae* (Cs) and *Caricetum paradoxae* (Cp) associations of natural fens (period May-October)

	MF	MZ	M2OB	M100	MZOA	M20C	A20C	Cs	Ср	Cd	Ce
MF											
M2	IIII										
M20B											-
M100											-
M20A			1111	IIII							
M20C	IIII		1111								-
A20C	TIII										-
						A shares			-19-10 C	-	
Cs				ПП							T
Ср	1111					TIT	TITT	"Eler			-
Cd				TIT					(deat)		-
Ce								IIII			-



 no similarity slight similarity moderate similarity great similarity very great similarity

Fig. 4. Species similarity of the carabid communities different sites of natural (Cs, Cp, Cd, Ce) and drained (MF, M2, M20B, M100, M20A, M20C, A20C) fens (values of Marczewski and Steinhaus index (1959) for data May-October, for site description see Table 1)

cies (Fig. 5). The most marshy site (*Caricetum diandre*, Cd) had no dominant species (Fig. 5). From the point of view of environmental preferences, most of the carabids

studied were hygrophilic. Mesophilic species also played a significant role, and one which was greater in communities further and further from the river. They attained greatest significance in alder Table 3. Diversity of carabid communities estimated by reference to values for the Shannon-Weaver H' index and the index of evennes (J) of different sites (Cs, Cp, Cd, Ce) of natural and different sites (MF, M2, M20B, M100, M20A, M20C, A20C) of drained fens (May-October combined, site description as Table 1)

Site	Sur mart	Index									
	1/2	H'	1 the		J						
	1978	1979	1982	1978	1979	1982					
	na	tural fens	1.1.1	. I N							
Cs	-	_	1.79	-	_	0.66					
Ср		a man <del>i i</del> kani i	1.74	-	- (	0.63					
Cd		-	1.64	-		0.58					
Ce		-	2.15	_	_	0.70					
	dra	ained fens									
MF		1.45	-	-	0.70	-					
M2	2.24	1.71	-	0.93	0.69	-					
M20B	1.38	2.21	-	0.71	0.86	-					
M100	0.97	1.73	-	0.70	0.65	-					
M20A	1.89	1.34	-	0.97	0.83	-					
M20C	0.89	0.77	-	0.43	0.29	-					
A20C	2.06	2.03	-	0.78	0.75	-					

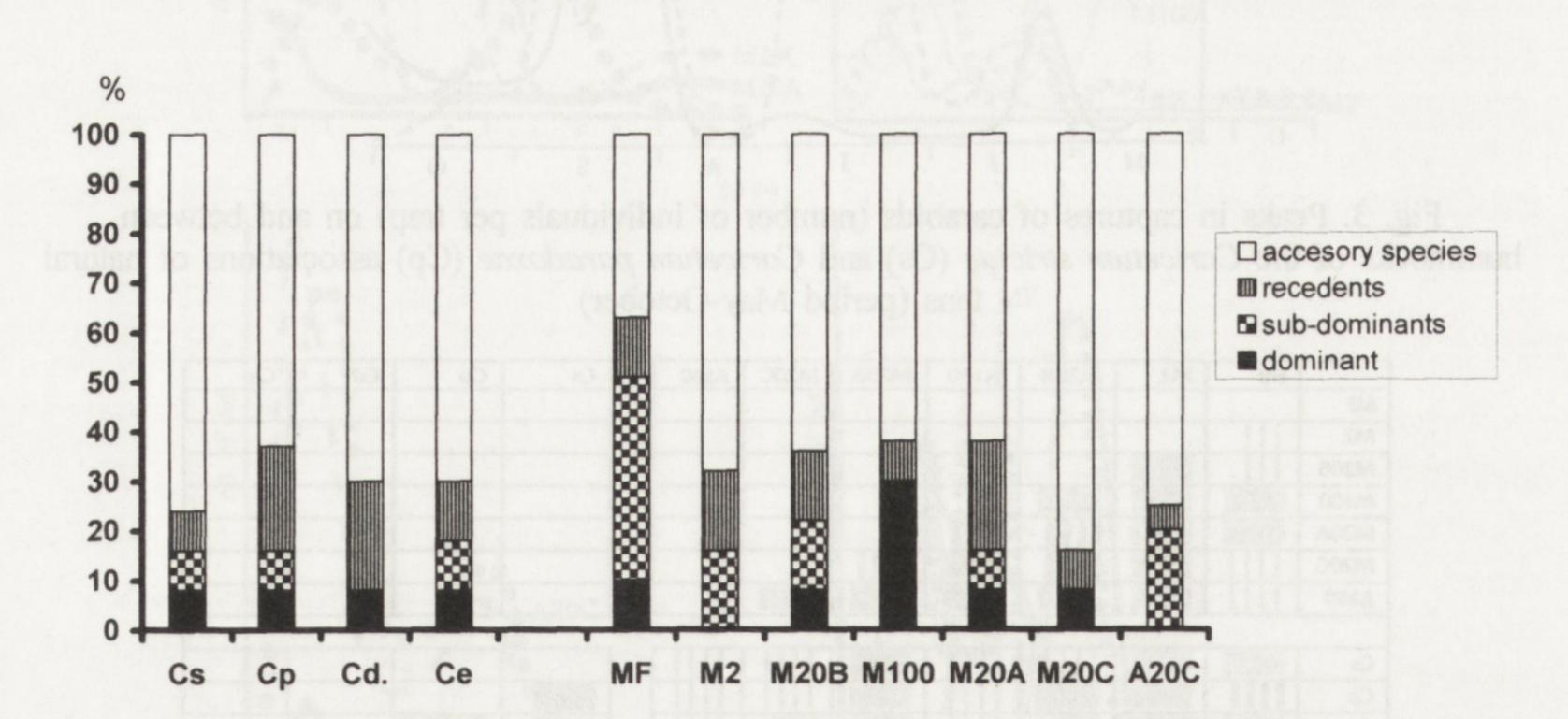


Fig. 5. Percentage shares of all material taken by species of different levels of dominance on different sites of natural (Cs, Cp, Cd., Ce) and drained (MF, M2, M20B, M100, M20A, M20C, A20C) fens (period May-October, for site description see Table 1)

carr. The relationship noted corresponded to the hydrological conditions prevailing in the environments studied (extent and duration of river flooding, see Table 1). Where developmental type was concerned, spring species of carabid accounted for the greatest proportion (Table 5). The share of autumn species was greater in associations further from the river and was greatest in alder carr (Table 5). Small zoophages (of body length mm) were prevalent in the communities, as were macropterous species,

i.e. those capable of flight, and dimorphic species occasionally capable of flight. The share of flightless (brachypterous) species is greater in associations further from the river and greatest in alder carr (Table 5).

### 3.2. THE CARABID COMMUNITIES OF DRAINED FENS

The highest capture rates were noted on alder-swamp peats on a meadow (M20C) and in alder carr (A20C), while the lowest characterized the meadow on moss peat (M20A) and a sedge peat drained a century ago (M100) (Table 2). Capture rates were lower on all the sites in the first year than in the second (Table 2). However, the communities showed similar population dynamics in both years of study, on all the meadows examined. To be seen in all cases were two peaks in abundance, one in spring and one in summer (Fig. 2). The one exception was the meadow on moss peat drained 10-20 years previously (M20A), on which the 1978 research revealed one peak in the capture rate at the beginning of May (Fig. 1). On most of the studied meadows, the first (spring) peak was usually noted in late May or early June, and the second in mid July or August (summer) (Fig. 2). Two species – Carabus granulatus and Pterostichus nigrita – were common to all the meadows on drained fen (Appendix 2). On most of the meadows, C. granulatus was dominant or sub-dominant (Appendix 2). Only on the meadow where drainage had taken place just 2 years before (M2), and on the most-moorshed, alder-peat meadow and the meadow inundated periodically (MF) was this an accessory or recedent species (Appendix

2). In contrast, *P. nigrita* was only dominant on the periodically-flooded meadow, as well as on moss peats. At the remaining sites it was an accessory species (Appendix 2).

The meadows on fens drained at the same time were characterized by carabid communities with moderate values of the species similarity index (40.1-50.0%), irrespective of the type of peat. In contrast, the group of meadows on sedge peats drained at different times - located in different parts of the valley – had carabid communities of limited similarity (indices in the range 20.0–40.0%) or no similarity. Only on meadows which had been drained a relatively long time ago did carabid groupings show moderate values of the similarity index (40.1-50.0%), in spite of the considerable distances between sites. The two years of study featured similar trends for the carabid diversity of meadows on the different peats. Diversity was lowest on the meadow on alder-peats (M20C), higher on the one on moss peats (M20A) and highest of all on that on sedge peats (M20B) (Tables 3 and 4). The indices of evenness took on very different values on the meadows studied (from 0.29 to 0.97, Table 3). The lowest species evenness characterized the carabid communities of meadows on alder-

Table 4. Significance of differences between H' diversity indices for the different sites on drained peats in the different years of study (for site description see Table 1)

Significance of M.2 M20B M100 M20A M20C A20C MF M2 M20B M100 M20A M20C A20C differences between years

-	MF	-	-	-	-	-	-	+++	+++	ns	ns	+++	++
+	M2		+++	+++	+	+++	ns		+	ns	ns	+++	+
++++	M20B			++	+	++	++			+++	+	+	+++
+	M100				+++	ns	+++				+++	+++	+
ns	M20A					+++	+					+	++
ns	M20C						+++						+
ns	A20C												
			the second se	the second se	the second s	the second s							

ns - not significant, p>0.05; + p<0.05; ++ p<0.01; +++ p<0.001

swamp peat (Table 3). Values for this index did not always coincide with those for the diversity index. This was the case for meadows on moss and sedge peats, on which carabids were often characterized by high evenness despite low species diversity (Table 3).

Four of the meadows had a dominant species (i.e. one accounting for more than 30% of all individuals, Appendix 2). Such a species was only lacking on meadows on sedge peat which had been drained 2 or 10-20 years previously (M2 and M20B). The alder carr (A20C) also had no dominant carabid within the grouping (Appendix 2). The meadows on the different peats all drained at the same time (M20A, M20B and M20C) had 2 dominant species: Carabus granulatus, dominant on meadows on moss peat, where it accounted for c. 33% of all individuals, and Pterostichus caerulescens, accounting for 82% of the carabids on the

meadow with alder-swamp peat. There were also 2 dominant species on the series of meadows on sedge peats which had been drained at different times. The meadow drained 100 years before (M100) had a community dominated by *C. granulatus* and *P. vulgaris*, which accounted for 45 and 47% of individuals respectively, while the periodically-flooded meadow (MF) had *Agonum moestum* as a dominant accounting for over 55% of the total carabid population.

Trends in the dominance structure of communities were the same in both years, with accessory species being in the majority (Fig. 5). Their role was greatest on meadows on alder peat and drained most recently (Fig. 5). There was also a lack of sub-dominants in the communities of the most-moorshed peats – the alder peat (M20C) and the peat drained 100 years ago (M100) (Fig. 5). The largest share in the carabid community of the peri-

254

Table 5. Ecological characteristics of carabid groupings on different sites (Cs, Cp, Cd, Ce) of natural fens (N – no. of species, % share of species among all those recorded, excluding indeterminates; site description as in Table 1)

Groups	Site										
	(	Cs	(	Ср		Cd	Ce				
	Ν	%	N	%	N	%	N	%			
Feeding group zoophages:							(C1X) sr	ohod'er			
small	12	80	13	81	13	77	18	86			
large	3	20	3	19	4	23	3	14			
hemizoophages	-	-	-	-	-	9.22 <sup>10</sup> <del>-</del> 673	- 10	-			
Development type:											
spring	15	100	15	94	15	88	18	86			
autumn	-	-	1	6	2	12	3	14			
Humidity group:											
hygrophilic	14	93	15	94	14	82	17	81			
mesophilic	1	7	1	6	3	18	4	19			
xerophilic	-	-	-	-	-	-	-	-			
Flying ability:											
macropterous (flying)	9	60	9	56	8	47	11	52			
dimorphic (transitorily							- Ghaar				
capable of flight)	5	33	6	38	6	35	6	29			
brachypterous											
(not flying)	1	7	1	6	2	12	4	19			

Groups							Si	te						
	MF		N	M2 M		120B	M2	20A	M20C		A20C		M100	
	N	%	N	%	N	%	N	%	N	%	N	%	Ν	%
Feeding group zoophages:														
small	7	87	-10	62	11	79	6	60	9	60	15	79	5	62
large	1	13	4	25	2	14	3	30	2	13	2	10	3	38
hemizoophages	-	-	2	12	1	7	1	10	4	27	2	10	-	
Development type:														
spring ;	8	100	13	81	13	93	8	80	13	81	14	70	6	75
autumn	-	-	5	19	1	7	2	20	3	19	6	30	2	25
Humidity group:														
hygrophillic	8	100	11	65	10	71	6	60	7	44	12	60	5	62
mesophilic	-	-	6	35	4	29	4	40	8	50	7	35	3	38
xerophilic	-	-	-	-	-	-	-	-	1	6	1	5	-	-
Flying ability:														
macropterous (flying) dimorphic	5	62	8	50	8	57	5	50	10	62	10	52	4	50
(transitorily caable of flight)	3	38	8	50	6	42	5	50	6	37	7	37	4	50
brachypterous (not flying)	-	-	-	-	-	-	_		-	-	2	10	-	-

Table 6. Ecological characteristics of carabid groupings on different sites (MF, M2, M20B, M20A, M20C, A20C, M100) of drained fens (N - no. of species, % - share of species among all those recorded, excluding intdeterminates; site description as in Table 1), for whole study period

Carabid communities of natural and drained P eatlands

255

odically-flooded meadow was taken by accessory and sub-dominant species (Fig. 5).

Hemizoophages occurred on almost all the meadows (species of the genera *Amara* and *Harpalus* associated with agrocoenoses). The greatest proportion of such species was noted on the meadow on alder-swamp peat (Tables 6). The predominant species were those of the spring type of development, with the greatest share of autumnal species being noted on the sedge-peat meadow drained 100 years ago (Table 6). There was also a prevalence of hygrophilic species, with xerophilic species appearing on sites located on alder-swamp peat (A20C and meadow M20C), where humidity was lower than at sites on the other types of peat. Species capable of flight were dominant in the communities studied, while flightless (brachypterous) species were only present in alder carr (site A20C, Tables 6).

### 4. DISCUSSION

The environmental conditions of the fens (i.e. cyclical flooding of rivers and permanent marshiness in the case of natural sites, or periodic desiccation and agrotechnical measures in the case of drained fens) ensure that the carabid communities present are adapted to variable conditions and show certain characteristic features (Table 7). peats. The latter had earlier peaks than the former, though this does not imply an extended period of carabid activity. Such dynamics for captures may however attest to the influence of river flooding in the case of natural peats, and to periodic summer desiccation in the case of drained ones.

Two peaks for beetle capture rates were noted on both natural and drained The communities of carabids on natural and drained peats are dominated by species capable of flight, with springtype development (wintering of the

Table 7. Comparison of carabid communities of natural and drained fens

Characteristic	Natural fens	Drained fens
Seasonal dynamics	two peaks of activity later in season	two peaks of activity earlier in season
Species similarity	lin	nited
Species diversity	highest in alder carr lowest at most moorshed site	highest in alder carr lowest at most moorshed site
Index of evenness	lowest at most moorshedsite	lowest at most moorshed site
Dominance structure	one dominant	one dominant
Share of species in different dominance groups	accessory species dominant	accessory species dominant
Trophic structure	zoophages	zoophages, hemizoophages
Flying ability	mainly able to fly	mainly able to fly
Development type	mainly spring	mainly spring
Humidity	predominantly hygrophilic	hygrophilic and mesophilic
Environment	species associated with marshy areas and wet meadows	species associated with meadows and arable fields

imago). A capacity to move about rapidly allows the beetles to avoid either flooded or dried-out areas. Seasonal migrations of carabids linked with the search for optimal breeding and wintering sites have been described in relation to marsh and field communities (Desender 1982; Wallin 1987; Fråmbs 1994). The places on natural fens where beetles might survive the winter or periods of flooding may thus be considered to be alder carr and mineral islands.

A prevalence of species of springtype development has been linked by Larsson (1939), Lindroth (1949) and Paarman (1979) with a continental climate and a short growing season. In contrast, Thiele (1977) made the link with humidity conditions, considering species of spring-type development characteristic of wetland environments. The fens studied are characterized by a short growing season lasting 180-200 days and by the occurrence of only 80 frost-free days (Czerwiński 1983; Rąkowski 1983). For this reason, the area also has species reproducing earlier in the season, and hence of spring-type development, whose larvae develop in early summer (Larsson 1939), i.e. in the most favourable period (when floods have ended and soils have not dried out). The carabid communities characteristic of marshland environments undergo a complete change in species composition following fen drainage. The species appearing (e.g. those of the genera Amara and Harpalus) are of different environmental preferences, being characteristic of agricultural areas. Mesophilic species also take on a greater role in these communities, and a further distinguishing feature is the presence of hemizoophages (Table 7). Similar changes in the carabid communities of drained peatland environments were noted by Fråmbs (1994),

and spiders (Araneae) have also been shown to react in the same way (Kajak and Kaczmarek 1994). In contrast, in the cases of other soil organisms like nematodes, earthworms, springtails and ants, there is apparently no total reconstruction of the species composition of (Wasilewska groupings 1991; Makulec 1991; Petal 1991; Kaczmarek unpublished data; Kajak unpublished data). The communities of natural and drained fens show only limited similarity in terms of species, suggesting that they are distinct (Table 7). Species not present previously would seem to appear in carabid communities relatively quickly – a fact attested to by the limited similarity of communities of these beetles between meadows on peatlands drained in different years (Fig. 4). Perhaps indicative of the significant influence that fen drainage and agrotechnical measures exert on carabid species composition is the great similarity between the communities noted on natural peatlands, and on the unmanaged meadow periodically subject to flooding (MF) (Fig. 4). Carabid species diversity was linked with the marshiness and degree of moorshing of peats (Table 7). The influence of the latter factor was seen most clearly on the meadow on the most-moorshed alder-peat, which had the community of the lowest diversity. A significant difference between this meadow and the others on sedge and moss peats has also been noted in the case of other invertebrates, with the abundance and species richness of saprophagous and predatory species being lower, and numbers of phytophages periodically high (Kajak et al. 1985, 1991). Kaczmarek (1991) and Wasilewska (1991) both considered this an indication of the ecological instability of the meadow on the most moorshed peat, which is prone to periodic

desiccation. It is therefore possible to advance a general conclusion that natural fens are characterised by specific carabid communities which are as permanent as the environmental conditions permit, since those subject to the action of powerful environmental factors (drainage and agricultural utilization) experience a complete rearrangement of their species composition.

### 5. SUMMARY

The carabid communities of natural and drained fens in the Biebrza Valley (NE Poland) (Table 1, Fig. 1) were analysed in relation to material trapped in the 1978–1982 seasons. Species composition, similarity and diversity were determined.

The dynamics of capture featured two peaks in the course of the season, which came earlier on the drained fens than on the natural ones (Fig. 2). Where the latter were tussocky (i.e. with the associations of stiff sedge or *Carex paradoxa*), the capture rates did not differ greatly between trapping sites on and between the tussocks (Table 2). The only exception came in July, when more beetles were captured between tussocks (Fig. 3). Study of the different habitats revealed the occurrence of two species common to all the natural and drained fen sites, i.e. Carabus f granulatus L. and Pterostichus nigrita (Fabr.) (Appendix 1 and 2). The species similarity of the beetles of natural and drained fens was weak (Fig. 4), with the only communities displaying greater similarity being the periodically-flooded meadow (MF) and the Caricetum paradoxae association (Fig. 4). The lowest species diversity was noted for the meadows on the most moorshed and marshy peats (Tables 3 and 4). On natural fens, the absolute dominant species was Agonum moestum (Duft.), which accounted for over 44% of the carabid beetles caught. However, proportional representation of this species was successively lower in environments less and less marshy in character. On the drained fens, different

species of carabid were predominant on different meadows. The different meadows that had been drained at the same time had Carabus granulatus L. as the dominant where peat was mossy (accounting for over 33% of all beetles captured), and Pterostichus cerulescens (L.) as the dominant where the peat was of alder-swamp origin (80% of individuals). The absolute dominants on the meadows drained 100 years ago were again C. granulatus and P. vulgaris, whose shares were 45 and 47% respectively. A, moestum was dominant on the periodically-flooded, unmanaged meadow. Accessory species were in a decided majority in all the communities studied (Fig. 5), while a further characteristic feature was the prevalence of species of spring-type development and the ability to fly (Tables 5 and 6). Under the influence of the drying-out of fens there is a change in living conditions and a rebuilding of the species composition of carabid communities. Hygrophilic species associated with wetland habitats are replaced by the mesophiles characteristic of managed meadows and arable fields. Changes in trophic structure also occur, with hemizoophages of the genera Amara and Harpalus appearing on the drained peatlands (Appendix 2 and Table 6). The need for natural fens to be protected is indicated by the presence of rare species of plant and animal on them (Dyrcz 1972; Pałczyński 1975). The carabid communities studied did include a species that is now rare in Poland, i.e. Chlaenius costulatus Motsch.

# 6. REFERENCES

Andrzejewska L. 1985 – The structure of Auchenorrhyncha meadow communities under increasing cultivation – Bulletin de

la Societe Entomologique Suisse, 57: 405-406 Andrzejewska L., Chmielewski K., Kaczmarek M., Kajak A. 1983 - Waloryzacja siedlisk w pradolinie Biebrzy na podstawie składu i danych o funkcjonowaniu organizmów heterotroficznych [The habitat valorization in Biebrza Valley on the heterotrophic organisms composition and their function] - Zesz.Probl. Post.Nauk rol., 255: 259-277

- Benet H., G., Fonseca J., P., C. 1980 -Etude dun peuplement Carabiques forestiers (Heraie de la Tillaie, foret de Fontainbleau) – Pedobiologia, 20: 343–359
- Burakowski B., Mroczkowski M., Stefańska J. 1974 – Katalog Fauny Polski, Chrząszcze, Coleoptera: Biegaczowate - Carabidae [Catalogue of Polish Fauna, Beetles - Coleoptera, Carabid beetles - Carabidae], 20: 1-233
- Czerwiński A. 1983 Problemy ochrony przyrody na tle planów zagospodarowania środkowego Biebrzy [Problems basenu of the environment protection on the cultivation plans of the Middle Biebrza Basin] – Zesz. Probl. Post. Nauk rol., 255: 243-259 Desender K. 1982 – Ecological and faunal studies on Coleoptera in agricultural land. II. Hibernation of Carabidae in agro-ecosystems – Pedobiologia, 23: 295–303. Dyrcz A., Okulewicz J., Tomiałojć L., Witkowski J. 1972 – Ornitofauna lęgowa Bagien Biebrzańskich i terenów przyległych [Breeding avifauna of the Biebrza Wetlands and adjacent territories] - Acta Ornithologica, 13: 342-422 Fråmbs H. 1994 – The importance of habitat structure and food supply for Carabid Beetles (Coleoptera, Carabidae) in peat bogs - Mem. Entomol. Soc. Canada, 169:145-159 Grüm L. 1973 – Carbon and nitrogen content of body in Carabus L. And Pterostichus Bon. (Col., Carabidae) – Bull. Pol. Sci. serie sci. biol. 21: 269-271

- Kajak A. 1985 Immediate and remote ecological consequences of the peatland drainage – Pol.ecol.Stud. 11: 123–150
- Kajak A., Andrzejewska L., Chmielewski K., Ciesielska Z., Kaczmarek M., Makulec G., Petal J., Wasilewska L. 1985 – Long-term changes in grassland communities of heterotrophic organisms on drained fens -Pol. ecol. Stud. 11: 21-52
- Kajak A., Andrzejewska L., Ciesielska Z., Chmielewski K., Kaczmarek M., Makulec G., Petal J., Ryszkowska J., Stopnicki J., Szanser M., Wasilewska L. 1991 -Ekologiczna analiza przemian zachodzących na torfowiskach pod wpływem gospodarki [The ecological analysis of the changes in the peatlands following the management] - Zesz. Probl. Post. Nauk rol. 372: 435-454

Grüm L. 1976 – Biomass production of

- Kajak A., Kaczmarek M. 1994 Could wetlands soil fauna be restored after restoration of fen habitats ? In: Conservation and management of fens - Proceedings of the International Symposium, ILRGF 428-436
- Karpiński J. J., Makólski J. 1954 Biegaczowate (Carabidae, Coleoptera) w biocenozie lasu Białowieskiego Parku Narodowego [Carabid beetles of Białowieża National Park biocenoses] -Roczn. Nauk Leśn. 5: 103–130
- Larsson S. G. 1939 Entwicklungstypen und Entwicklungszeiten der Danischen Carabiden - Ent.Medd. 20: 273-560
- Lindroth G. H. 1949 Die Fennoskandischen Carabidae III - Goteborg kgl. Vetensk. Handl. 4: 1-911
- Liwski S., Maciak F., Okruszko H., Churski T., Gotkiewicz J., Oświt J. Pacowski R., Szuniewicz J., Zurek S. 1984 - Characteristics of soil formation and soils and their evolution due to draining and different utilization -Pol.ecol.Stud., 10: 313–346
- Makulec G. 1991 The effect of long term

```
Carabid Beetles in a few forest habitats -
    Ekol. pol. 24 : 37–56
Hutcheson K. 1970 – A test for compar-
    ing diversities based on the Shannon for-
    mula – J. ther. Biol. 29: 151–154
Kaczmarek M. 1991 – Characteristic of
    the studied habitats in the Biebrza and
    Narew old river valleys - Pol.ecol.Stud.
    17: 7–19
```

drainage of peat soil on earthworm communities (Oligochaeta: Lumbricidae) -Pol. ecol. Stud., 17, 3-4: 203-219 Makulec G. Chmielewski K. 1994 -Earthworm communities and their role in hydrogenic soils - Proceedings of the International Symposium Conservation and Management of Fens, 6-10 June 1994, Warszawa, 417-428

- Marczewski E., Steinhaus H. 1959 -Odległość systematyczna biotopów [On the taxonomic distance of biotop] Zast. Matem. 4: 195-203
- Marek S. 1965 Biologia i stratygrafia torfowisk olszynowych w Polsce [Biology and stratigraphy of alder peats in Poland] - Zesz. Probl. Post. Nauk rol. 57: 5-144
- Okruszko H. 1977 Kompleksy wilgotnościowo-glebowe na zmeliorowanych terenach torfowych, jako wyraz zróżnicowania warunków siedliskowych [The moisture-soil complexes on the drained peatlands as the expression of the habitat conditions] - Zesz. Probl. Post. Nauk rol. 186: 49-66
- Okruszko H. 1990 Wetlands of the Biebrza Valley Their Value and Future Man-Warszawa, agement -Wektory Gospodarki S.A. 107pp
- Oświt J. 1965 Strefowy układ zbiorowisk

- Petal J. 1994 Ant Communities in Biebrza Marshland - Proceedings of the International Symposium Conservation and Management of Fens, 6-10 June 1994, Warszawa, 399-406
- Pielou E. C. 1966 Shannon's formula as a measure of specific diversity. Its use and misure - Am.Nature 100: 463-465
- Rakowski G. 1983 Bagna Biebrzańskie [Biebrza Wetlands] – Wydawnictwo PTTK "Kraj", Warszawa 108 pp
- Richards B. N. 1979 Wstęp do ekologii gleby [Introduction to the soil ecology] -PWN, Warszawa
- Shannon C. E., Weaver W. 1963 The matematical theory of communication -Univ. of Ilinois Press, Urbana
- Siegel S. 1956 Nonparametric statistics for the behavioural scencies - Mc.Grow Hill (Aucland) 312 pp

roślinnych jako odzwierciedlenie stosunków wodnych w dolinie dolnej Biebrzy [The zonal-plant communities structure as the expression of the hydrological conditions in the Lower Biebrza Valley] – Zesz. Probl. Post. Nauk rol. 83pp

- Paarman W. 1979 Ideas about evolution of the various annual reproduction rythms in Carabid beetles of the dfferent climatic zones (In: On the evolution of behaviour in Carabid beetles. Eds. P.J. Den Boer, H.U. Thiele, F.Weber) – Miscell.Papers A.U. Wageningen 18
- Pałczyński A. 1972 Bagna Jaćwieskie ( pradolina Biebrzy) [ Jacwieskie Marshes (Biebrza Valley)] – Rocz. Nauk rol. Ser. Dt. 145
- Pałczyński A. 1975 Bagna Jaćwieskie [Jacwieskie Marshes] – Rocz. Nauk rol. T. 45
- Pałczyński A., Stepa T. 1992 -Biomas production in main plant associations of the Biebrza valley with respect to soil condition – Pol.ecol.Stud., 17, 1–2: 53-63
- Pętal J. 1991 Diversity of ant communi-

- Thiele H. U. 1977 Carabid beetles in their environments - Springer, Berlin 369 pp
- Wallin H. 1987 Dispersal and migration of carabid beetles inhabiting cereal fields.In den Boer P. J. G. L.Lovei N. E. Stork and K. D. Sunderland (Eds), Proceedings of the 6th European Carabidilogist's Meeting, Hungary 1986 - Acta Phytopathologica et Entomologica Hungarica, 22: 223-246
- Walczyna J. 1973 Przeobrażenia substancji organiicznej w dawno odwodnionych murszach i czarnych ziemiach użytkowanych jako pola orne i łąki [Transformations of organic matter in drained moorshy soils and chernozem exploited as the arable lands and grasslands] - Zesz. Probl. Post. Nauk rol. 146pp
- Wasilewska L. 1991 Long-term changes in communties of soil nematodes on fen peat meadows due to the time since their drainage - Ekol. pol. 39: 59-104
- Wasilewska L. 1994 Changes in Biotic Indices in Meadow Ecosystems after Drainage of Fens - Proceedings of the In-

ties in peat bogs of various origin and period under management - Pol. ecol. Stud., 17, 3-4: 249-265

ternational Symposium Conservation and Management of Fens – 6–10 June 1994, Warszawa, 407-417

Received after revising May 1998